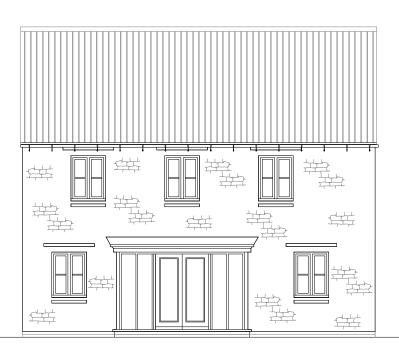
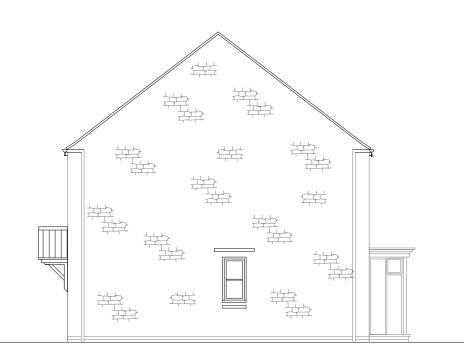


FRONT ELEVATION



SIDE ELEVATION






REAR ELEVATION SIDE ELEVATION

Housetype	H417	Variation	Stone	F
Bedrooms	4	Persons	8	C
Sq.ft	1434	Sq.m	133.2	

PLOT No. As Drawn: Opposite: 120.



PROJECT
Bodicote

scale 1:100

DATE

AUTH CHK'D

NOTES

REV DESCRIPTION

DRAWING

House Type Planning Drawing House Type: H417 (Detached) Elevations - Sheet 2 of 2

SCALE	DATE	AUTHOR	REV
1:100@A3	May 2020	PH	*
JOB NO.	DRAWING NO.		
7942	BOD.HT.080.2		
CHARACTER AREA:			
Rural Edge			