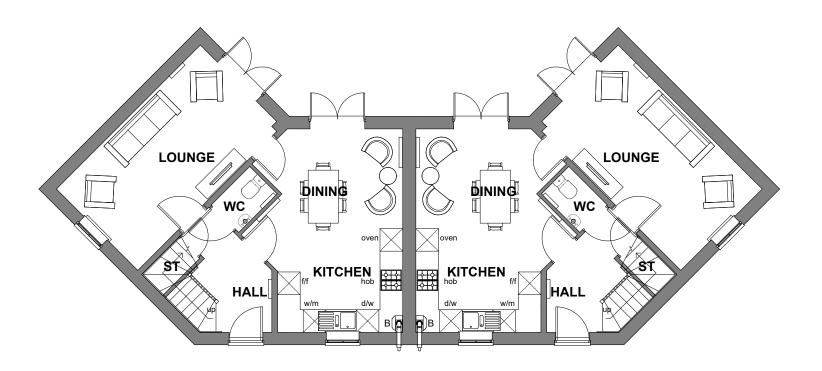


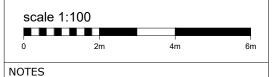
FIRST FLOOR PLAN




GROUND FLOOR PLAN

Housetype	Lutterworth	Variation	Brick	
Bedrooms	3	Persons	5	
Sq.ft	1001	Sq.m	93.0	

PLOT No. As Drawn: 184, 249. Opposite: 185, 248.



REV DESCRIPTION DATE AUTH CHK'D



PROJECT
Bodicote

DRAWING

House Type Planning Drawing
House Type: Lutterworth (Semi)
Floorplans - Sheet 1 of 2

SCALE	DATE	AUTHOR	REV
1:100@A3	Nov 19	IR	*
JOB NO.	DRAWING NO.		
7942	BOD.HT.161		
CHARACTER AREA:			
Saltway Edge			