Check all dimensions on site before proceeding with any work and notify the architect if any discrepencies are found with this drawing Do not scale this drawing always use dimensions provided in preference



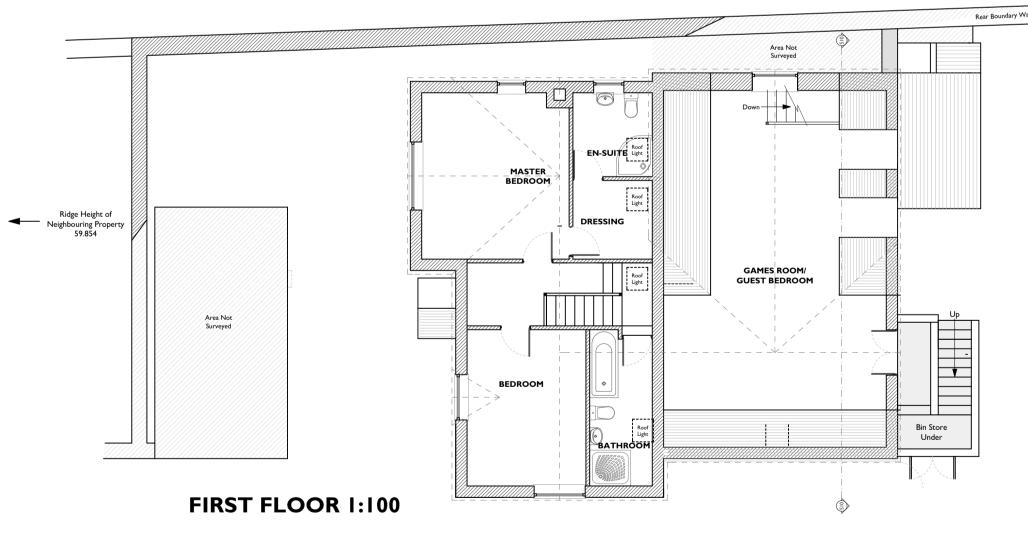


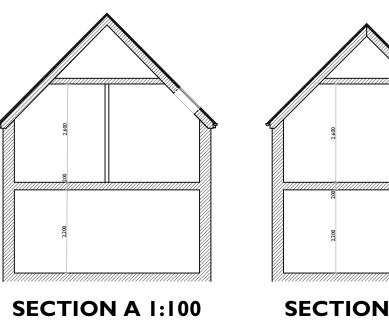


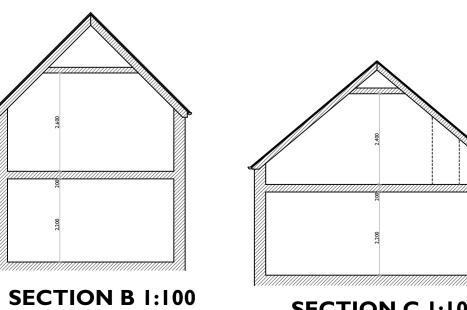


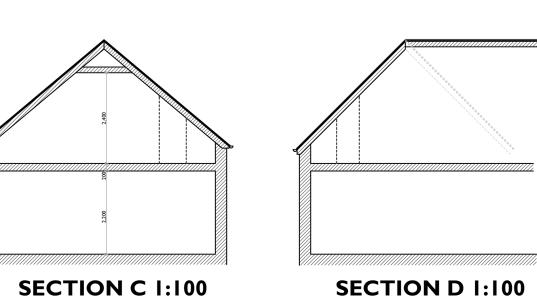
LIVING ROOM Ridge Height of Neighbouring Property 59.854 Г-----CLOAK ROOM to be removed L\_\_\_\_\_ **Parking** ⟨┗------**GROUND FLOOR AND SITE PLAN 1:100** 

**SIDE ELEVATION 1:100** 









Revisions

A: Amendments to external stair

PJL 16/01/2017

Exceeding the Standard
01608 662384
www.sheldonbosleyknight.co.uk
planning@sheldonbosleyknight.co.uk

The Corner House, Market Place, Shipston-on-Stour, Warks, CV36 4AG Mr T More

Lane Head Sibford Gower Banbury OXI5 5RT

Project Title Demolition and extension to create proposed new dwelling and conversion of existing out building to Garage Drawing Title

Scheme Plans and Elevations

December 2016 1:100 P.J. Leamy Checked by

Drawing Number Revision Paper Size 3194 - A.02.2 A A ΑI