

FRONT ELEVATION

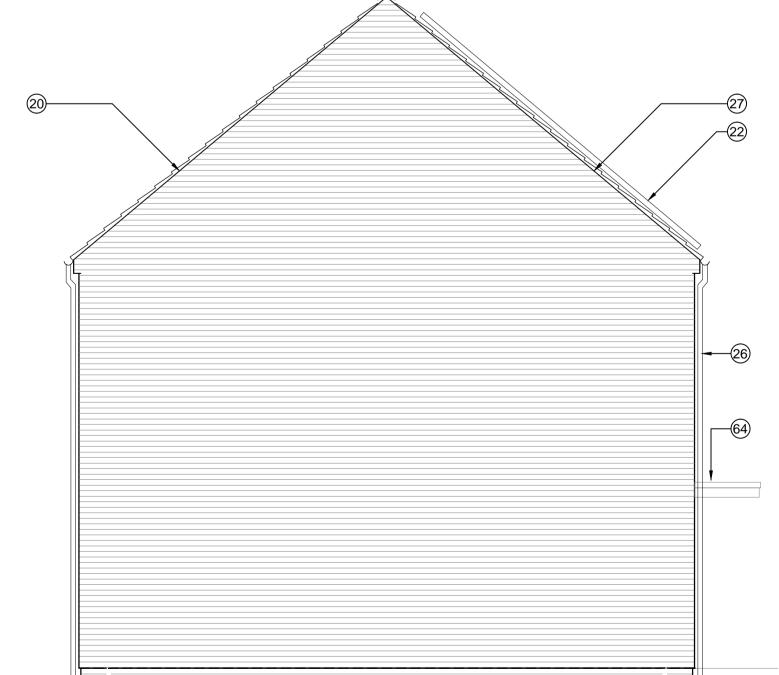
Plot 246 3 Bed 5 Person - Private Plot 245 2 Bed 4 Person - Private

Plot 244 2 Bed 4 Person - Private

Plot 243 3 Bed 5 Person - Private

TYPE - 3
WALLS - Brick work
ROOF - Linear - slate

0 1 2 3 4 5 1



PLOT 246 SIDE 2 ELEVATION

KEY TO MATERIALS & DETAILS

- ©7) Face brickwork Ibstock 'Capital Multi Stock'; laid stretcher bond with natural colour bucket handle mortar joints.
- 20) Marley 'Rivendale' composite slate and ridge tile
- 20) Mariey Riveridale composite state and hige tile
- South facing roof slope designated for PV array REF AA2699C/1.1/107
 UPVC gutters & down pipes; colour: black. Fascia & soffit board; colour: White (Types 1&8); Grey RAL 7015 (Type 3)
- 27) Clipped verge detail
- (41) High performance triple glazed timber window or door; design to match house type; colour: Grey (RAL 7015)
- (48) IG doorset GRP (NG range) Ref: D18 [type 3 dwellings]; Door colour: Grey (RAL 7015) ext. white int.; Frame: White
- GRP entrance canopy; style to match dwelling type; colour to match windows and doors

Denotes obscure glazing to bathroom or WC / Shower

Denotes opaque glazed window panel; Colour: black

ALL current drawings and specifications for the project must be read in conjunction with the Designer's Hazard and Environmental Assessment Record.

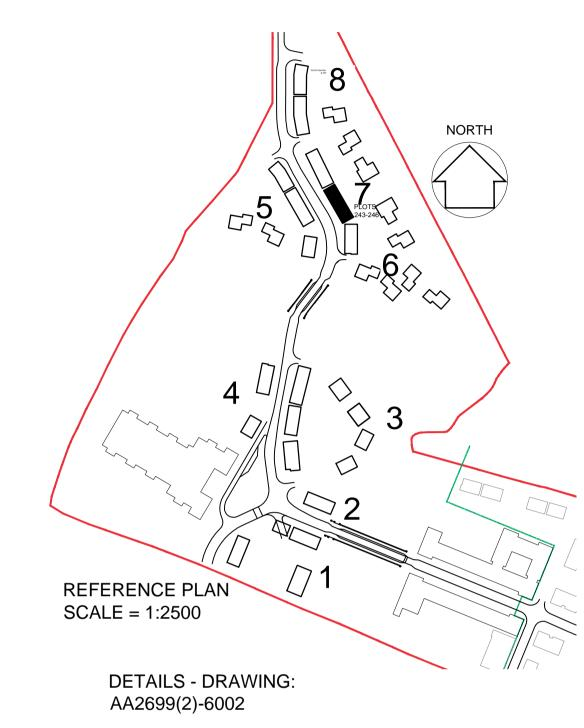
Notes:
For plans please refer to drawing AA2699(2)-2007

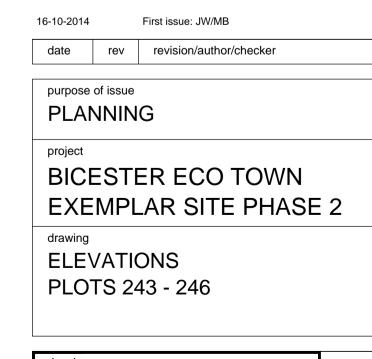
 The contractor is responsible for checking dimensions, tolerances and references. Any discrepancy to be verified with the Architect before proceeding with the works.

- Where an item is covered by drawings to different scales the larger scale

- Do not scale drawing. Figured dimensions to be worked to in all cases.

drawing is to be worked to.





 drawing no
 rev

 AA2699(2)-2107-1

 drawn
 DGH
 checked
 JW

 scale @ A1 1:50
 date
 Oct 2014

PRP Architects ©
10 Lindsey Street
Smithfield
London
EC1A 9HP
T +44 (0)20 7653 1200
F +44 (0)20 7653 1201
lon.prp@prparchitects.co.uk

222