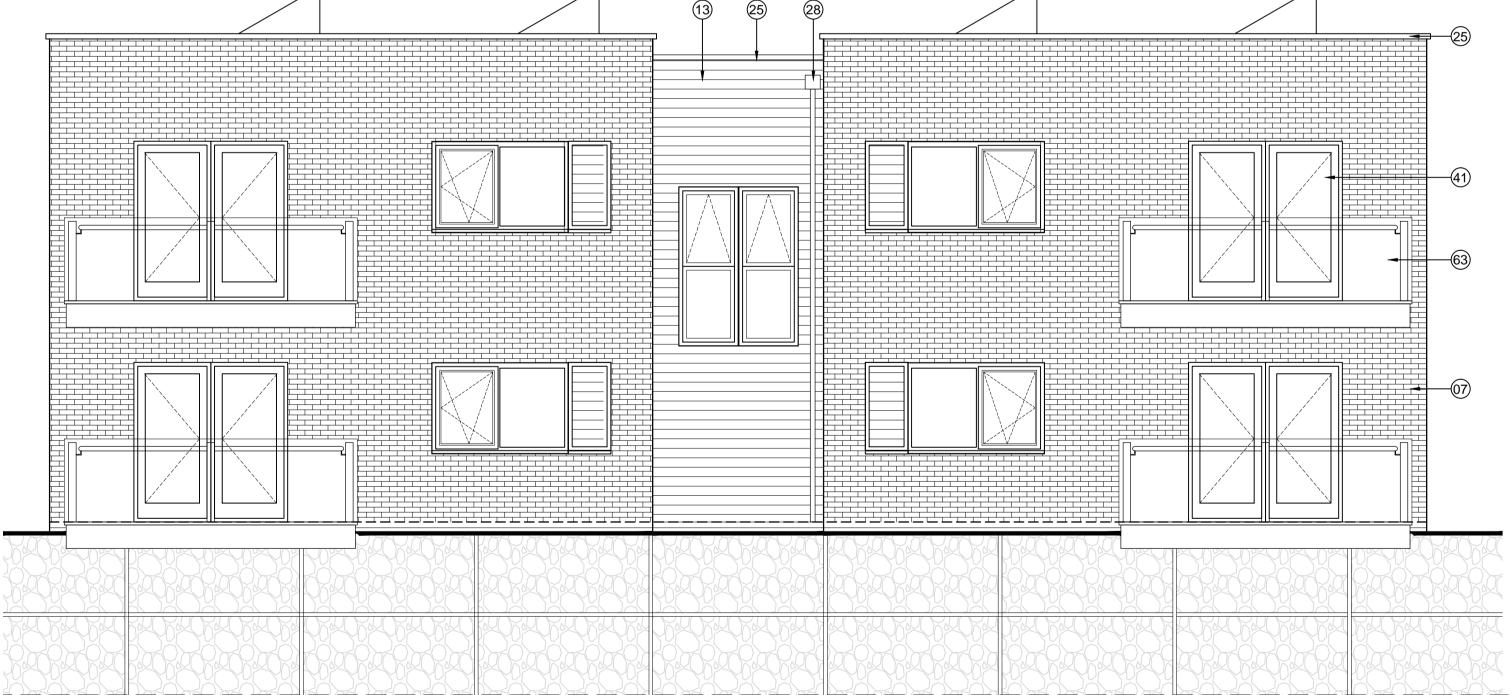


North Elevation (Side 1)

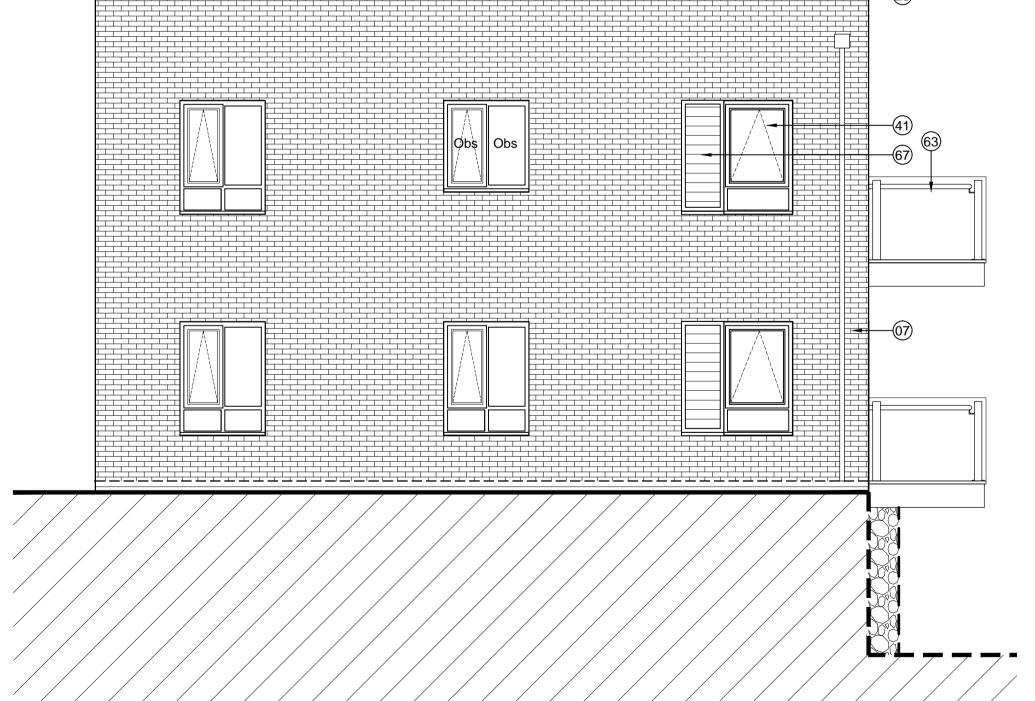


River Corridor Ground Level

NOTE: River Corridor retaining wall to continue with Gabion treatment along the River Corridor frontage.

East Elevation (Rear, Facing River Corridor)

TYPE -Flat [Single ply membrane] Tenure - Affordable Rent



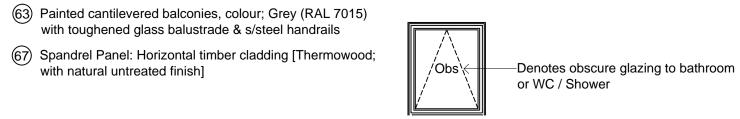
South Elevation (Side 2)

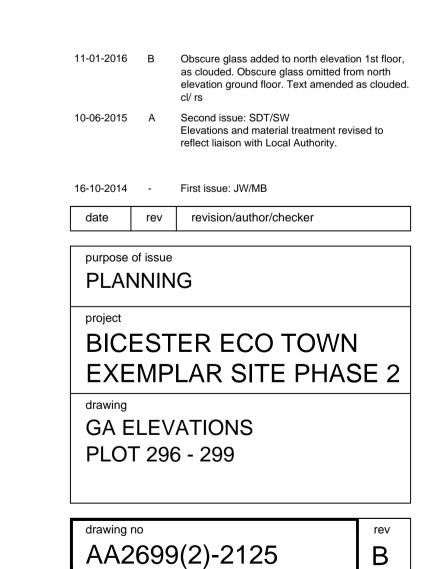
KEY TO MATERIALS & DETAILS

- Face brickwork Ibstock 'Capital Multi Stock'; laid stretcher (51) Louvred doors to refuse and cycle stores; colour: Grey (RAL bond with natural colour bucket handle mortar joints.
- Horizontal timber cladding [Thermowood; with natural untreated finish]

High performance triple glazed timber window or door; design to match house type; colour: Grey (RAL 7015)

- (25) PPC aluminium coping; colour: Grey (RAL 7015)
- (28) Rain water hopper to match black upvc rain water goods
- 67) Spandrel Panel: Horizontal timber cladding [Thermowood; with natural untreated finish]





- The contractor is responsible for checking dimensions, tolerances and references. Any discrepancy to be verified with the Architect before proceeding with the works.

- Where an item is covered by drawings to different scales the larger scale drawing is to be worked to.

- Do not scale drawing. Figured dimensions to be worked to in all cases.

ALL current drawings and specifications for the project must be read in conjunction with the Designer's Hazard and Environmental Assessment Record.

For GA floor plans please refer to

drawing AA2699(2)-2025

CDM Regulations 2007

REFERENCE PLAN SCALE = 1:2500

> PRP Architects © 10 Lindsey Street Smithfield London EC1A 9HP T +44 (0)20 7653 1200 F +44 (0)20 7653 1201 lon.prp@prparchitects.co.uk

scale @ A1 1:50

checked SW

Oct 2014