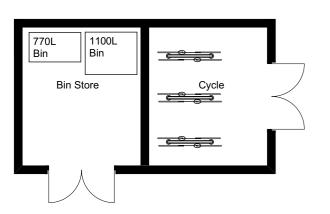
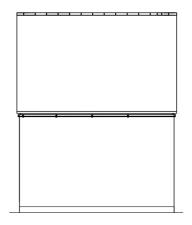


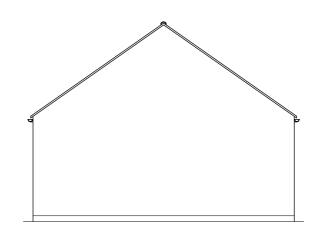
Side Elevation



Ground Floor Plan



**Rear Elevation** 



Side Elevation





## Architects · Project Managers · Quantity Surveyors 130 New Walk Leicester, LE1 7JA Tel: 0116 204 5800, Fax: 0116 204 5801

Tel: 0116 204 5800, Fax: 0116 204 5801 email: design@rg-p.co.uk, www.rg-p.co.uk

Project:	A development at L Banbury	ongford Par	Ъ,
Client:	Bovis Homes		
Sheet title:	Bin and Bike Store		
Ref:	40657/070		
Scale:	1:100 @ A3		
Date:	12/08/2016		
Drawn:	YS	Checked:	AB

All dimensions to be checked on site. This drawing is the copyright of the Architect, and not to be reproduced without their permission. Ordnance Survey map information reproduced with permission of HMSO Crown Copyright reserved. rg+p Ltd. Trading as rg+p