## KEY TO MATERIALS & DETAILS

- ①1) Coursed stonework [Beckstone 'Oolite'; laid in random course heights no jumpers]
- ©2) Reconstituted stone corbel unit [colour: Oolite]
- O3 Projecting reconstituted stone string course [colour: Oolite] to divide Beckstone below from render above.
- 04) Reconstituted stone [colour: Oolite] heads with drip detail and stooled cill
- (05) Face brickwork Ibstock 'Capital Multi Stock'; laid stretcher bond with natural colour bucket handle mortar joints.
- 6 Face brickwork plinth; type / colour: Ibstock 'Capital Multi Stock'; with natural colour bucket handle mortar joints.
- (07) 2No. course engineering quality brick below DPC. with natural colour mortar joints. [Ibstock 'Capital Multi Stock']
- (08) Projecting brick header course to divide face brickwork below from render above; type / colour: to match face brickwork
- Brickwork window heads & cant brick cills; type / colour: to match face brickwork
- (10) Brickwork corbel; type / colour: to match face brickwork
- Clipped verge detail. 2No. courses face brickwork laid stretcher bond with natural colour bucket handle mortar joints; brick type / colour: lbstock 'Capital Multi Stock'.
- (12) Recessed brick panel
- Horizontal timber cladding [Thermowood; with natural untreated finish]
- (14) Through colour render; colour: Ivory
- (15) Rendered blockwork piers
- (16) Reconstituted stone cill [colour: Oolite]
- (20) Redland 'Cambrian' composite slate and ridge tile
- (21) Beckstone roof tile and ridge tile
- 22) South facing roof slope designated for PV array REF AA2699C/1.1/107
- (23) Roof designated for meadow grass
- 24) Standing seam zinc roofing with concealed gutters and matching copings and fascias
- 25) PPC aluminium coping; colour: Grey (RAL 7015)
- ②6 UPVC rainwater gutters & down pipes; colour: black. Fascia & soffit board; colour: white.
- (27) Fascia & soffit board; colour: to match windows
- (28) Rain water hopper to match black upvc rain water goods
- 29 GRP entrance canopy; Design to match house type; colour
- High performance triple glazed UPVC window; design to match house type; colour: White
- High performance triple glazed UPVC window; design to match house type; colour: Grey (RAL 7015)
- 42) Sliding folding patio doors; colour to match adjacent windows
- 43 Aluminium double glazed curtain wall system, colour; Grey RAL 7015, with look-a-like glazed spandrel panels
- 44) Up and over garage door; colour: to match windows
- (45) Timber horizontal sliding garage door
- (46) Double glazed roof window

Grey (RAL 7015)

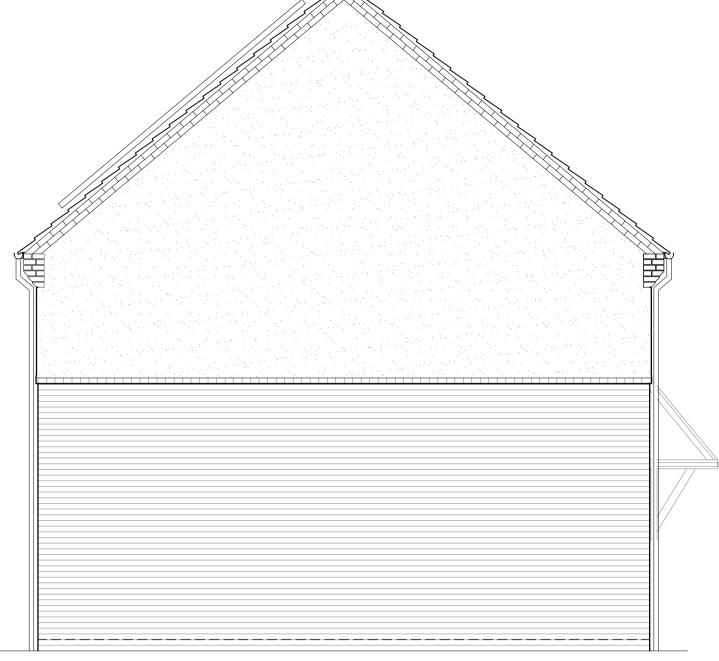
hardwood handrail

to be selected

- 47 IG doorset GRP Fibrecolour XD37 [type 1 and type 8 dwellings]; colour: to to be selected
- (48) IG doorset GRP Fibrecolour XD18 [type 3 dwellings]; colour:
- (49) IG doorset GRP Fibrecolour XD01 [type 5 dwellings]; colour:
- (50) Glazed side panel / fan light to match door
- (51) Louvred doors to refuse and cycle stores; colour: Grey (RAL 7015) to match windows and doors
- 60 Steel support post to car port with painted finish; colour: to match windows
- G1) Galvanised steel balustrade with painted finish and hardwood handrail
- 62) Galvanised steel entrance gate with painted finish and
- (63) Painted GMS balconies, colour; Grey (RAL 7015) with
- toughened glass balustrade & s/steel handrails

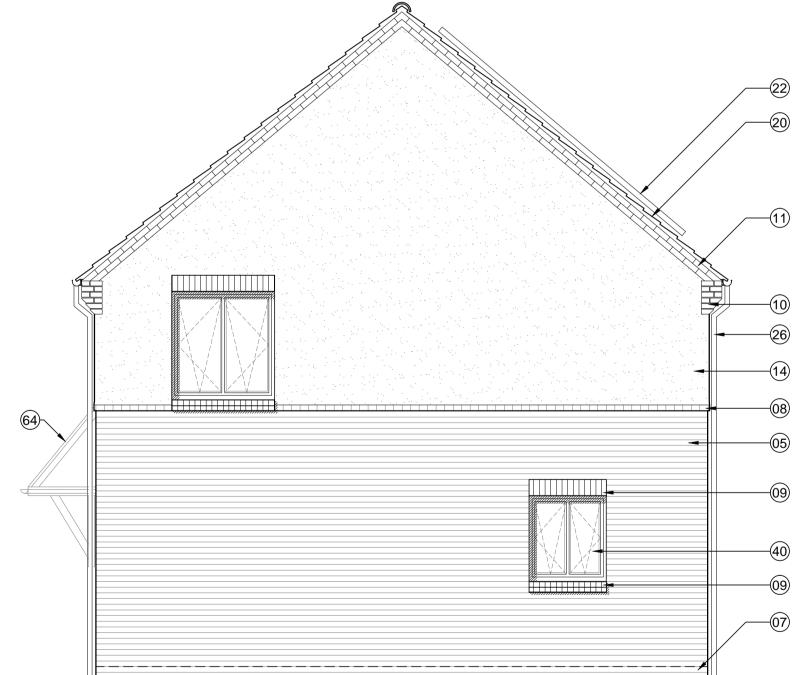
  (64) GRP entrance canopy; style to match dwelling type; colour to match windows and doors











Side Elevation Plot 301

22-01-13 A Minor amendments status changed to planning

- The contractor is responsible for checking dimensions, tolerances and

- Where an item is covered by drawings to different scales the larger scale

- Do not scale drawing. Figured dimensions to be worked to in all cases.

ALL current drawings and specifications for the project must be read in

conjunction with the Designer's Hazard and Environmental Assessment

For general arrangement floor plans

please refer to drawing AA2699C/4.1/301

NORTH

references. Any discrepancy to be verified with the Architect before

proceeding with the works.

drawing is to be worked to.

CDM Regulations 2007

REFERENCE PLAN SCALE = 1:2500

date rev revision/author/checker

**PLANNING** 

purpose of issue

BICESTER ECO TOWN EXEMPLAR SITE

elevations PLOTS 301 & 302

drawing no AA2699C/4.1/201

drawn ILA

scale @ A1 1:50

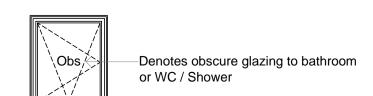
PRP Architects © 10 Lindsey Street Smithfield London EC1A 9HP

T +44 (0)20 7653 1200 F +44 (0)20 7653 1201 lon.prp@prparchitects.co.uk



DEC 2012

checked



Rear Elevation

**Brick** 

Linear [Slate]

TYPE -

WALLS -