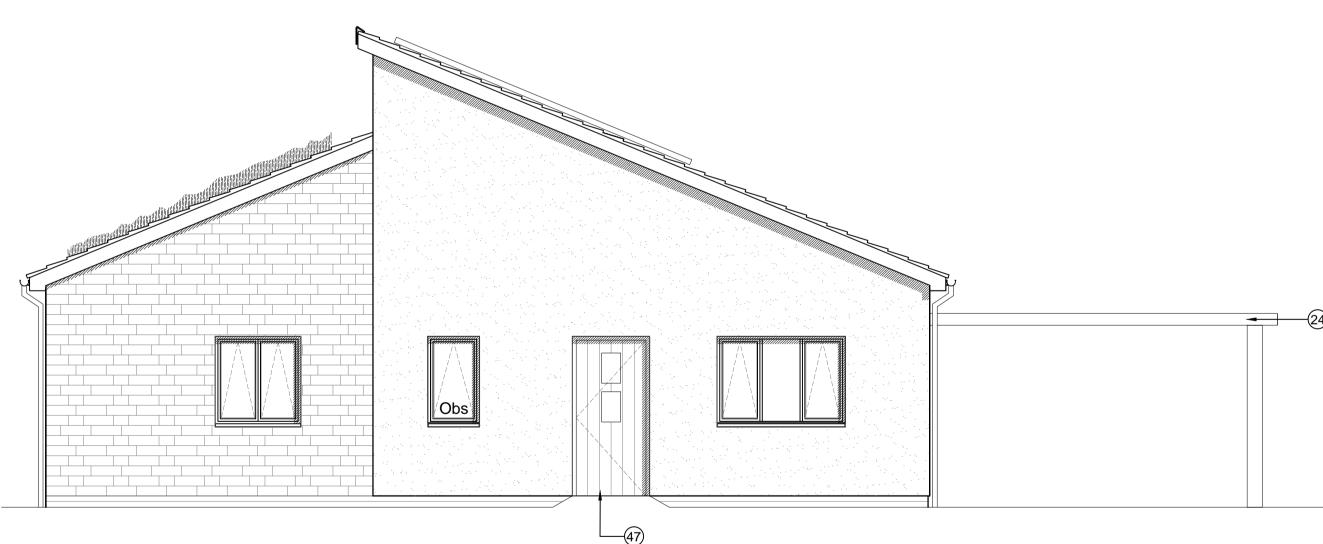


Side Elevation Plot 276 & 277

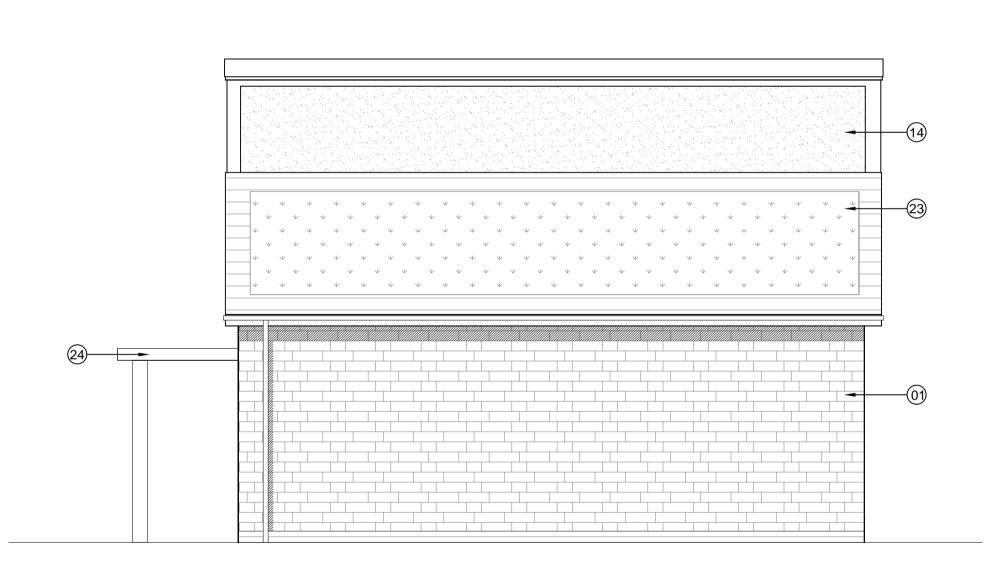


Rear Elevation Plot 276 & 277

TYPE - 8

WALLS - ½ Bekstone; ½ Render ROOF - Sawtooth [Slate + green]

0 1 2 3 4 5



Side Elevation Plot 276 & 277

KEY TO MATERIALS & DETAILS

- (01) Coursed stonework [Beckstone 'Natural light weathered' [tumbled]; laid in random course heights no jumpers]
- Face brickwork plinth; type / colour: Ibstock 'Capital Multi Stock'; with natural colour bucket handle mortar joints.
- 14) Through colour render; colour: Ivory
- 20 Marley 'Rivendale' composite slate and ridge tile
- 22 South facing roof slope designated for PV array REF AA2699C/1.1/107
- 23) Roof designated for meadow grass

- Standing seam zinc roofing with concealed gutters and matching copings and fascias
- 26) UPVC gutters & down pipes; colour: black. Fascia & soffit board; colour: White (Types 1&8); Grey RAL 7015 (Type 3)
- 27 Clipped verge detail
- High performance triple glazed timber window or door; design to match house type; colour: Grey (RAL 7015)
- 47) IG doorset GRP (NG range) Ref: D42 [type 1 dwellings and type 8 bungalows]; Door colour: Black ext.; white int.; Frame: White
- (50) Glazed side panel / fan light to match door
- Steel support post to car port with painted finish; colour: to match windows

Obs Denotes obscure glazing to bathroom or WC / Shower

Denotes opaque glazed window panel; Colour: black

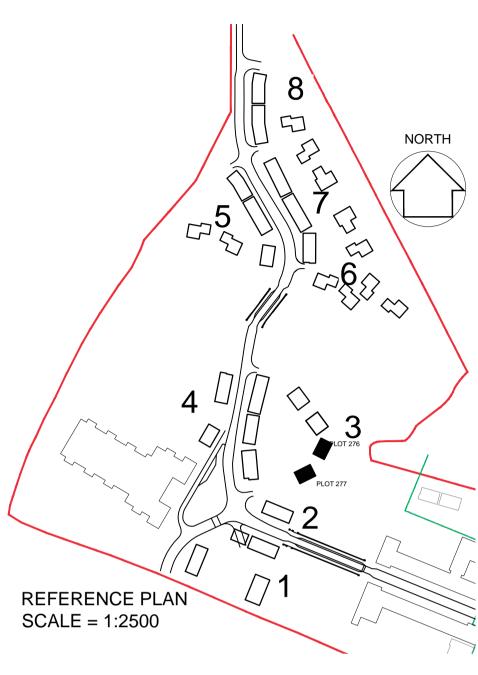
The contractor is responsible for checking dimensions, tolerances and references. Any discrepancy to be verified with the Architect before proceeding with the works.
Where an item is covered by drawings to different scales the larger scale drawing is to be worked to.
Do not scale drawing. Figured dimensions to be worked to in all cases.

CDM Regulations 2007

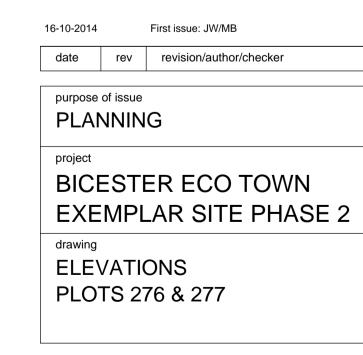
ALL current drawings and specifications for the project must be read in conjunction with the Designer's Hazard and Environmental Assessment Record.

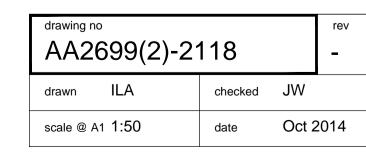
Notes:

For general arrangement floor plans please refer to drawing AA2699(2)-2018



DETAILS - DRAWING: AA2699(2)-6006





PRP Architects ©
10 Lindsey Street
Smithfield
London
EC1A 9HP
T +44 (0)20 7653 1200
F +44 (0)20 7653 1201
lon.prp@prparchitects.co.uk

