All drawings to be read in conjunction with reference key & CfSH notes drawing; AA2699C/4.1/295 Refer to dwgs AA2699C/ 4.1/ 099 - 019 for Block Plan Setting Out Refer to elevation dwgs AA2699C/ 4.1/ 200 -233 for window schedule Refer to Door Schedule spread sheet for

internal door information

Refer to dwgs AA2699C/ 6.1/ 001 for **Ext Wall Types** AA2699C/ 6.1/ 005 for House Party Wall Types AA2699C/ 6.1/ 018 for Flat Party Wall Types

AA2699C/ 6.1/ 019 for Int Wall Types AA2699C/ 6.1/ 030 - 047 for **Type 1 Details** AA2699C/ 6.1/ 050 - 067 for Type 3 Details AA2699C/ 6.1/ 070 - 078 for **Type 7 Details** AA2699C/ 6.1/ 090 - 097 for Type 8 Details

Refer to dwgs

(one and a half bricks) from edge of building, or on AA2699C/ 9.1/ 001 - 026 for **Bathroom Layouts** party wall line, unless otherwise dimensioned

AA2699C/ 7.1/ 001 - 013 for Staircase Details Refer to A2Dominion Finishes Specification for

AA2699C/ 6.1/ 017 - 024 for Ext Wall Section Details

AA2699C/ 6.1/ 020 - 024 for Sub floor Details

AA2699C/ 6.1/ 020 - 024 for Sub floor Details

AB2699C/ 6.1/ 020 - 024 for Sub floor Details

AB2699C/ 6.1/ 020 - 024 for Sub floor Details wall type dwgs above (6.1 series)

All movement joints TBC by SE

WILLMOTT DIXON Where indicated, RWP's to be located 327.5mm

HOUSING **REVIEWED** PRELIMINARY FOR COMMENT FOR CONSTRUCTION

notes - The contractor is responsible for checking dimensions, tolerances and references. Any discrepancy to be verified with the Architect before proceeding with the works. - Where an item is covered by drawings to different scales the larger scale

drawing is to be worked to.

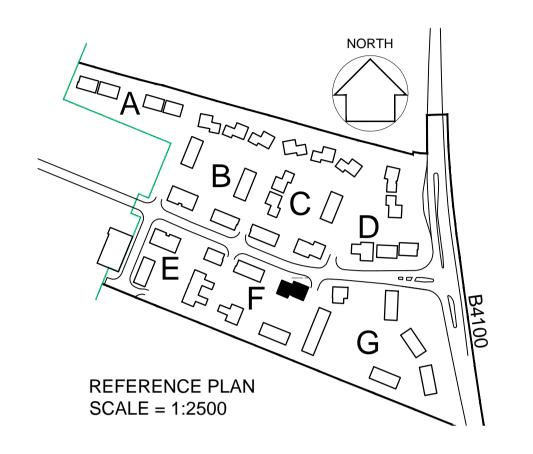
CDM Regulations 2007 ALL current drawings and specifications for the project must be read in

- Do not scale drawing. Figured dimensions to be worked to in all cases.

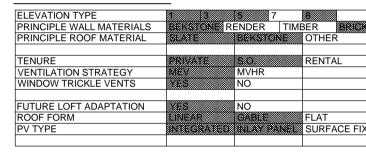
conjunction with the Designer's Hazard and Environmental Assessment Record.

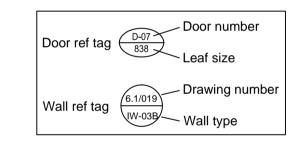
For elevations please refer to drawing AA2699C/4.1/224

All drawings to be read in conjunction with reference key & CfSH notes drawing; AA2699C/4.1/295









29-01-15 F Drawing updated in line with latest WDH comments. Window locations amended to comply with ADR Part B + sink/ cooker location amended to suit Movement joint note added as clouded; 09-09-13 E Drawing updated to reflect signed off layout; Dims 1-50 frozen [to be updated later]; JW/MDB Reference key added; minor adjustments as 29-04-13 D bubbled DGH/JW Internal dims added, door refs added, load 04-04-13 bearing walls shown; DGH/JW Window & door refs. added; loft hatches added; Dimensions added DGH/JW 22-01-13 A Minor amendments status changed to planning rev revision/author/checker date

> purpose of issue CONSTRUCTION

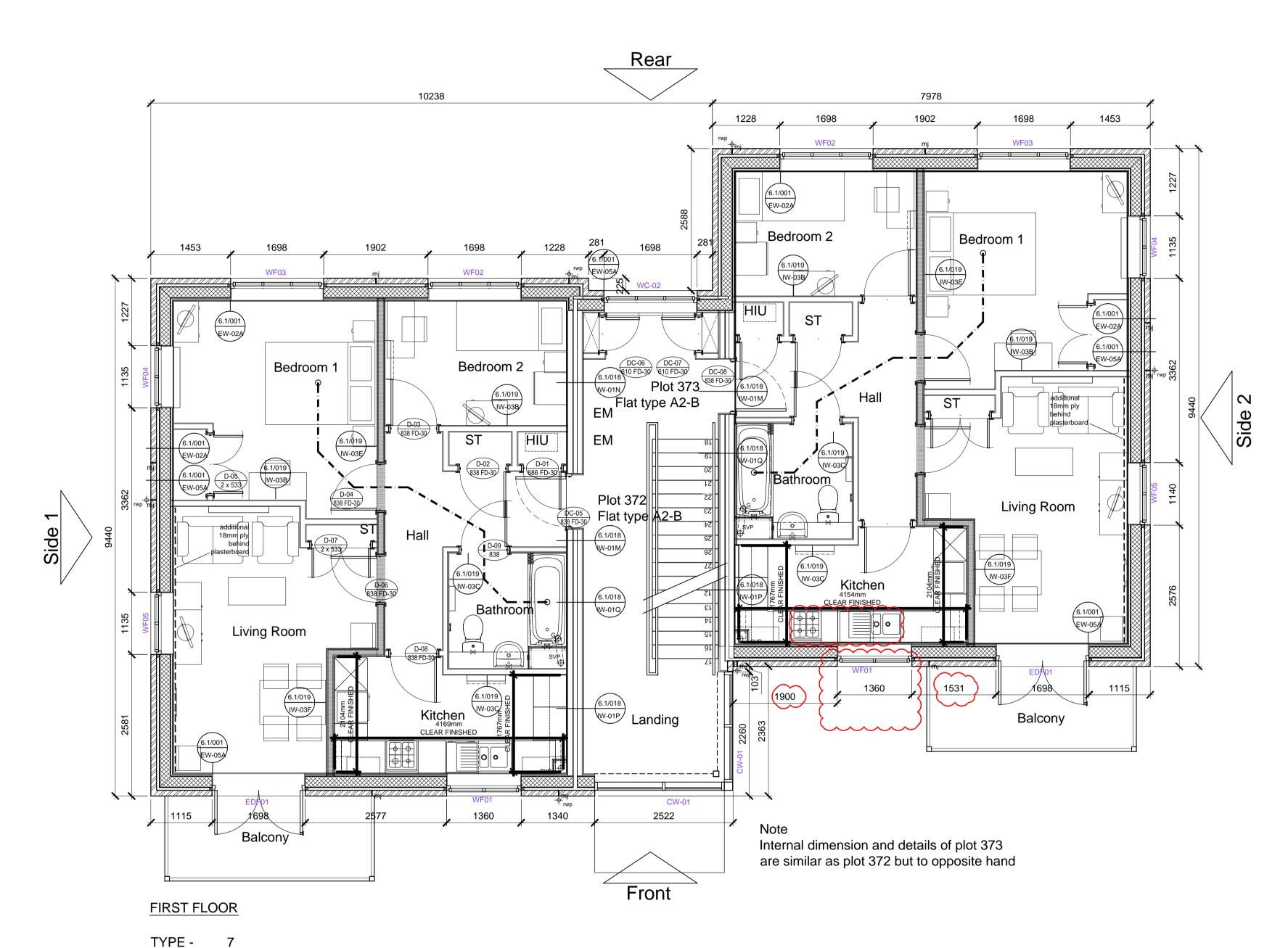
BICESTER ECO TOWN EXEMPLAR SITE PHASE

GA 1ST. FLOOR PLAN PLOTS 370 -375

drawing no AA2699C/4.1/324-2 checked MDB

scale @ A1 1:50 JAN 2013 date

PRP Architects © 10 Lindsey Street Smithfield EC1A 9HP T +44 (0)20 7653 1200 F +44 (0)20 7653 1201 lon.prp@prparchitects.co.uk



WALLS - Render + timber cladding blocks to 1st & 2nd floor

ROOF - Flat