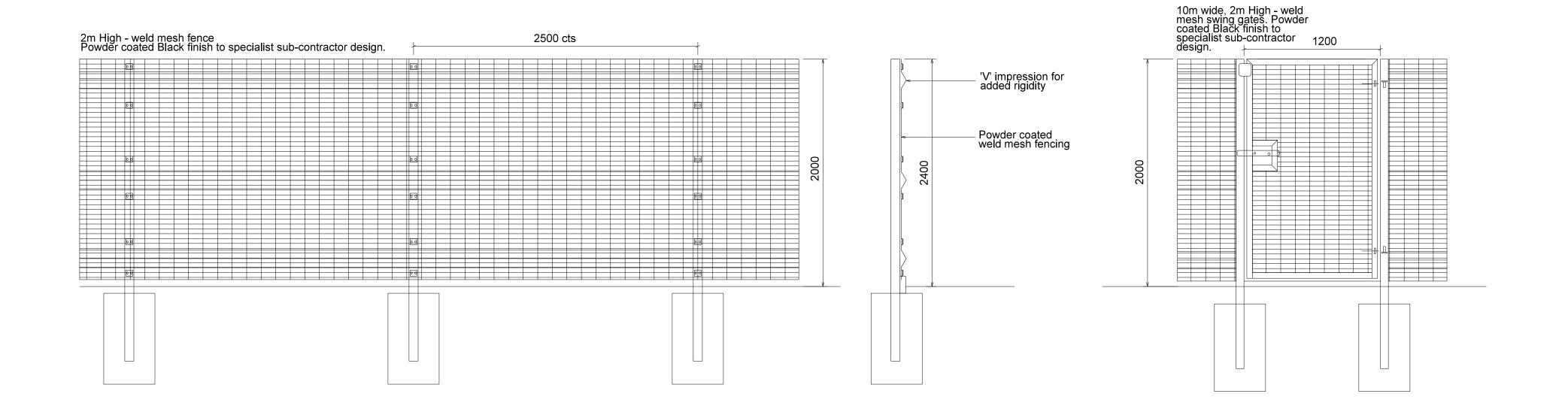
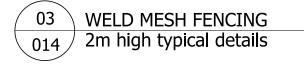


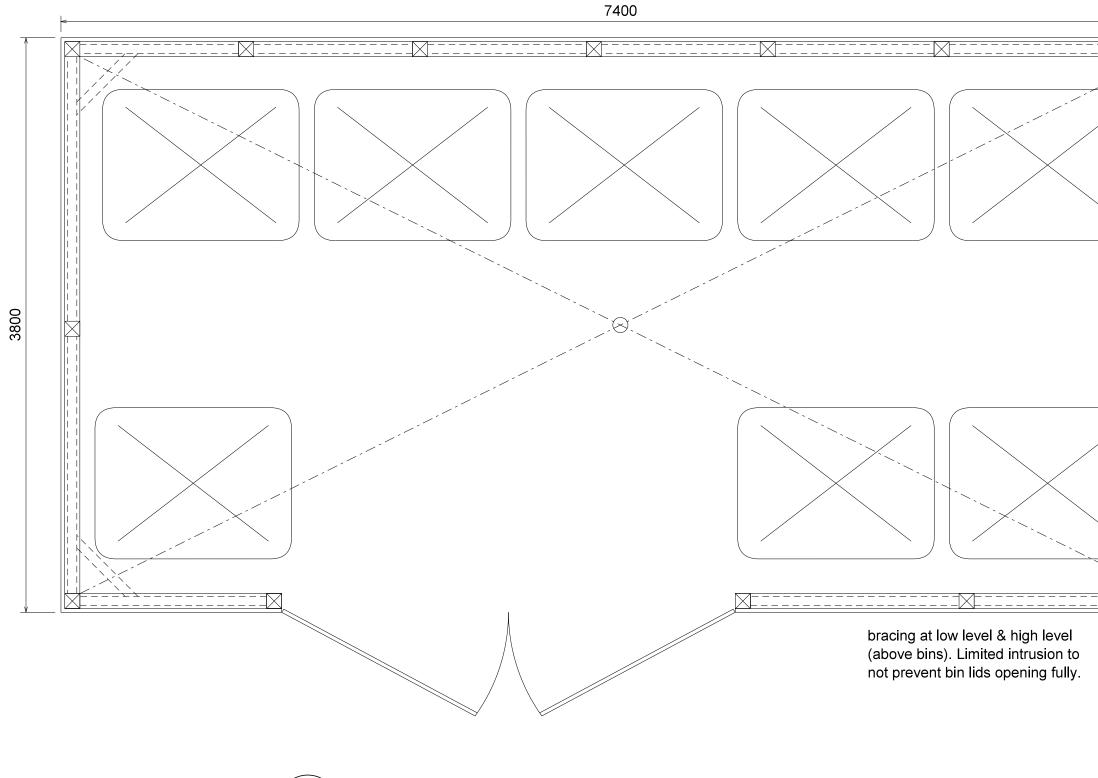
I.

01 SLIDING GATE 014 typical details

_

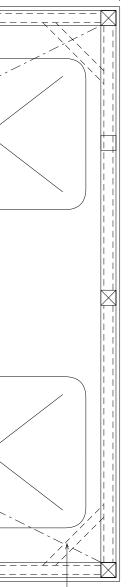






05 REFUSE ENCLOSURE 014 typical details

	KEY SWITCH TO OPEN AND CLOSE	
opening to suit unit		
	Sliding	



I.

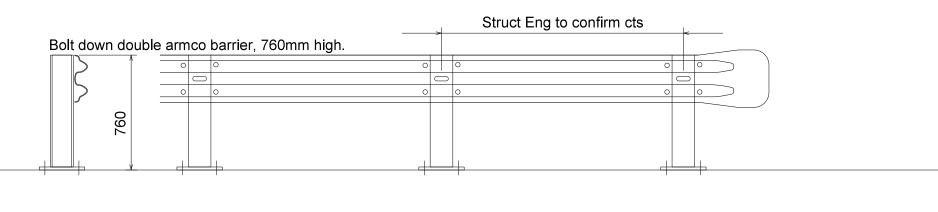
	<
heavy duty galvanised – tee hinges	
1.8m high hit and miss– treated timber fence enclosure	
galvanised brenton —— pad bolt	
galvanised drop bolt—	
galvanised car port <i>—</i> feet	╤┓╧┝╧┝╧┝╧┝╧┥┶╛┶╛┶╛┶╛┿╧╋═┱═╡╾┝╘┾╘┾╘┾╘┾╘┾╘┾╘┵┶╛┶╛┶╛┶╛┶╛┶╛┶╛┶╛┶╛┶╛┶╛┶╛┶╛┶╛┶╛┶╛┶╛┶╛┶╛

T

B <u>olt down do</u> ∬	ub <u>le armco b</u>	parrier incorporating a kee klamp	railing, 1200mm high.
			Struct Eng to confirm cts

1

)
0 0 0)
	7

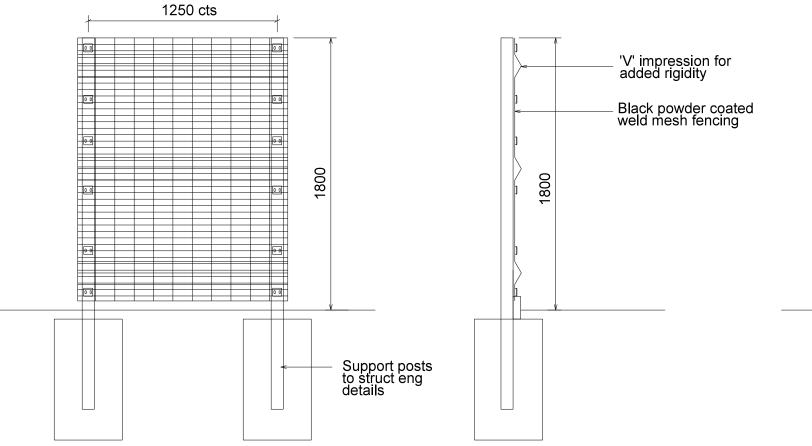


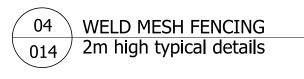
Struct Eng to confirm cts Bolt down double armco barrier, 950mm high. ----->

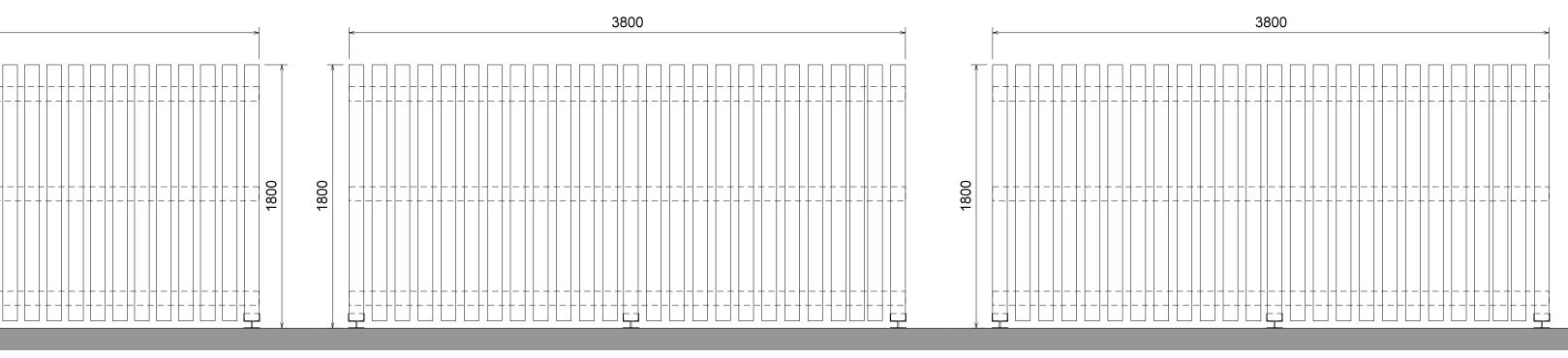
	0 0	0 0	
C		0	
	0 0	0 0	
650			
් 🖉 🤇		0 0	
	0 0	0 0	
¥			

02 ARMCO VEHICLE BARRIERS 014 typical details


1.8m High - weld mesh fence - to condenser compound Powder coated Black finish to specialist sub-contractor design.







I



I

NOTES

-

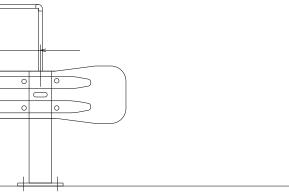
_

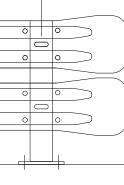
-

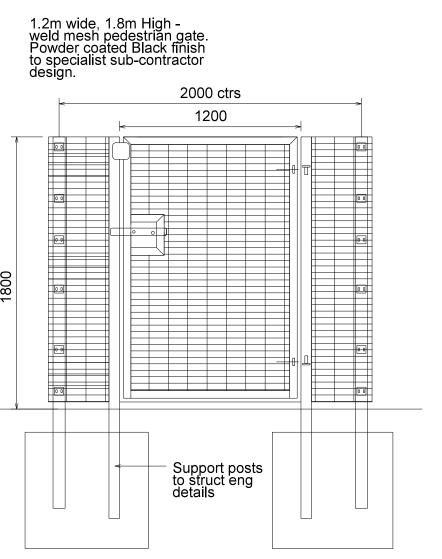
Reproduced from the Ordnance Survey map with the permission of the Controller of Her Majesty's Stationery Office, © Crown Copyright.

C A Cornish & Associates Ltd Licence no LIG0908. Subject to Statutory Approvals.

Subject to NMA submission and approval.







Α	Bin store and sliding gate design updated.	CG	27/10/2020
Rev	Description	Chk	Date
	Pe 8 -14 Verula London W		
	tel +44(0)20 74	100 2	
	enquiries@cornisharchit www.cornisharchit		
	RIB. Chartered		
Proje	AXIS J9, BICESTE PHASE 2	ER	
Draw	EXGTERNAL WORKS DE	ETA:	ILS
Draw	TOWN PLANN	IN	G
Scale 0	0.2 metres		2
Draw S	n By. Scale. Date. Date. 20/08/2	2020	Chk'd By.
Draw			Dov
Draw	^{ing No.} 20012 - TP - 01	14	A

Copyright of Cornish Architects \bigcirc