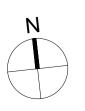
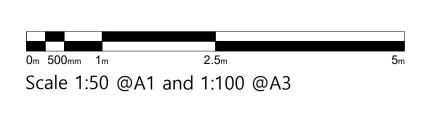
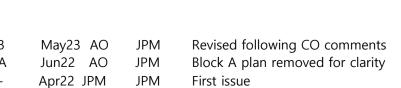


## 1.0 Main House

Scale 1:100 @ A3 / 1:50 @ A1









**PROJECT** Stratfield Farm OX5 1DL Kidlington **CLIENT** Manor Oak Homes

**DRAWING STATUS** Existing

DRG TITLE Farmhouse Ground Floor Existing Plan

**JOB/DRG No.** 219/101

**REVISION** B

**SCALE** 1:100 @ A3

Repairs

R1 Clean and point stone flag floor. Carry out repair to sunk

between corridor and stairwell.

pointing to stone floor.

repaired from below.

ceiling in lime plaster.

and cracked flagstone near door to the drawing room. There is decay to the floorboards next to (and running in and below) the below stairs cupboard. Clear dirt and debris from between floor joists, allow for repairs to joists, and replace floorboards with new softwood boards to match existing. Carry out plaster repairs to crazing lime plaster to arched soffit

The floor is from stone and has a number of open joints. Point floor in lime mortar. There is significant settlement of the flag stones below partitions, this should be checked by a structural

engineer. Lift and rebed stone flags were sunk and carry out

Overhaul and revive decoration to shutters on south elevation.

where the partition has dropped - this should be assessed by

the structural engineer. Investigate from above and allow to

install noggins in the top of the wall to allow plaster to be

To the east end of the ceiling the lath and plaster has failed. Remove lath and plaster ceiling and replace with breathable

substrate and lime plaster finish. Remove wall paint finish.

The paint is flaking to the ceiling, remove flaking plaint, skim

Overhaul and revive decoration to shutters on south elevation.

The ceiling is from plaster and has hairline cracking.

Allow to skim in lime mortar. The south elevation has

moved leaving a considerable gap between the ceiling and the wall. Allow to remove a section of lime plaster

1m wide and parallel to the wall to allow new laths to be

fixed and the plaster to be repaired in lime plaster. Allow

for installing noggins in the floor void above to secure

laths. To the door reveal from the hall there is a section

plaster c1sqm. There is a significant structural crack

have sheared away from the wall. Remove modern

**R10** The ceiling has exposed rafters and the roof finish is

is settlement of the stone flag floor, which should be

investigated by a structural engineer. Lift a relay stone

between the spine and west wall which requires

of damaged plaster to the south. Carry out repairs in lime

investigation by a structural engineer. Following structural

repairs carry out replastering in lime mortar. C3sqm. To the west elevation behind the boiler modern plasters

plasters to reveal substrate. Allow to finish in lime. There

flags and point in lime mortar. The Aga is sat on a raised concrete plinth. The plinth and Aga will require removal

and the floor should be repaired with matching reclaimed

felted on the underside. The walls are from masonry with

a paint finish. The paint finish should be removed, and

Heli bar repairs as directed by a structural engineer.

have shattered and the floor will require repairs.

- Where necessary because of warping due to poor

- Carry out specialist survey of timber especially in the

- Remove wallpaper/ wall lining finishes to walls and

atmospheric conditions allow for replacing doors on a

Remove carpet and underlay to floor, and allow to carry out repairs to the floor with new or reclaimed boards to

**R11** Stone slabs to the floor require pointing.

sitting room on the ground floor

ceiling and skim in lime plaster

Generally;

like for like basis.

match existing.

the walls insulated. There is some minor cracking to the

south elevation to the west of the door. This may require

There is rot to the bottom of the boarding to the external door. Carry out repairs to door. Several of the stone flags

In the southeast corner there appears to be movement -

ISSUE DATE DRAWN CHECKEDDESCRIPTION