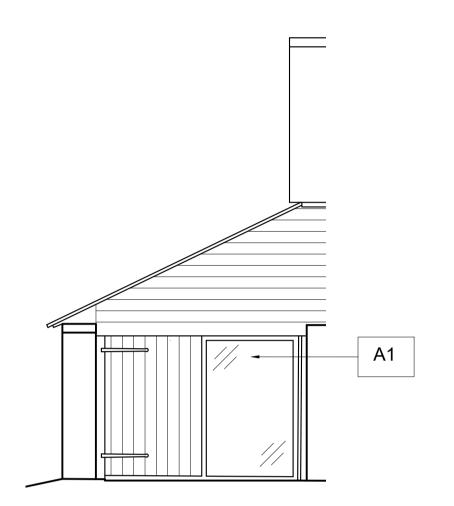


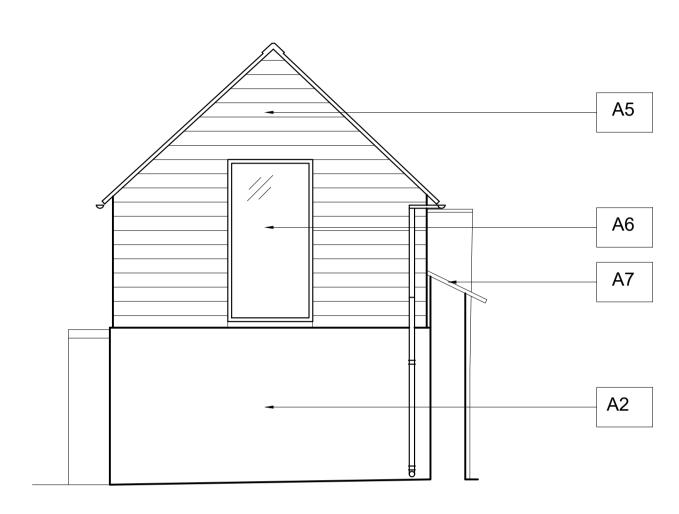
# 1.0 North Elevation (closed)

Scale 1:100 @ A3 / 1:50 @ A1



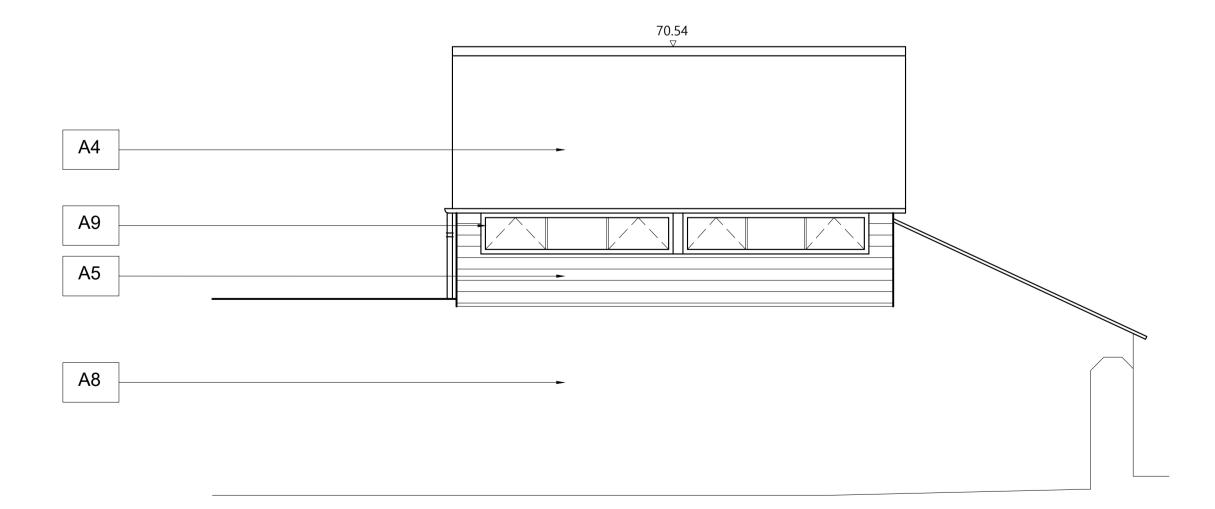
## 2.0 North Elevation (open)

Scale 1:100 @ A3 / 1:50 @ A1



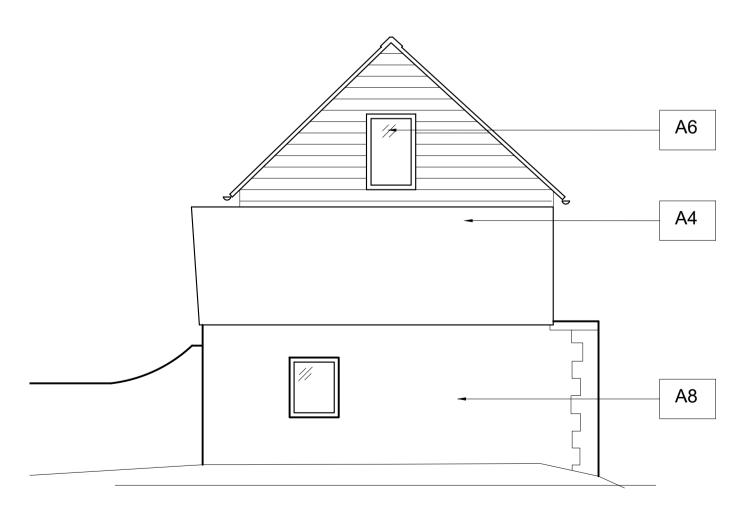
#### 3.0 West Elevation

Scale 1:100 @ A3 / 1:50 @ A1



#### 4.0 South Elevation

Scale 1:100 @ A3 / 1:50 @ A1

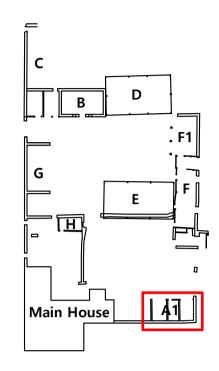


### 5.0 East Elevation

Scale 1:100 @ A3 / 1:50 @ A1



### Key



#### **Alterations**

- **A1** New timber doors to conceal full height
- double glazing behind

  A2 Existing wall rebuilt using reclaimed brick in flemish bond
- A3 New solid timber door with brick soldier course above.
- A4 New welsh slate roof on existing timber roof structure. Roof extended over new timber wall structure to east wall.
- **A5** Existing weather boarding replaced with new horizontal timber boarding
- **A6** New fixed double glazed timber framed window
- A7 Existing stone wall capped with new slates for weathering
- **A8** Existing stone wall repaired and repointed.
- Brick quoins tied back to the stone wall. A9 New clerestory timber framed windows.

A May23 AO JPM Revised following CO comments JPM First issue

ISSUE DATE DRAWN CHECKED DESCRIPTION

**PROJECT** Stratfield Farm

**CLIENT** Manor Oak Homes



E. studio@jmackintosh.com

T. 01608 692310 W. www.jamesmackintosharchitects.com

Block A1 Annexe **DWG TITLE** 

Proposed Elevations

Planning and LBC **STATUS** 

**JOB/DWG No.** 219-206

**SCALE** 1:50@A1 1:100@A3**REVISION** A