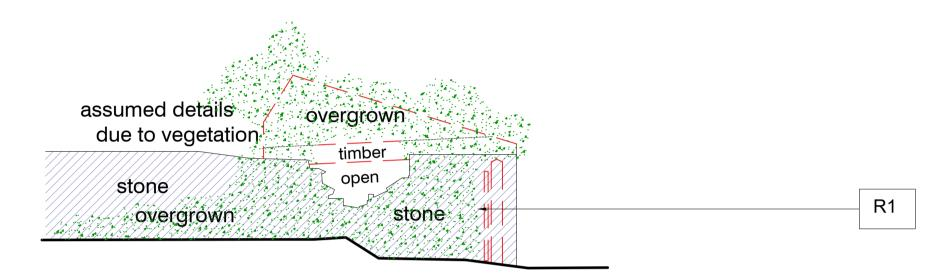


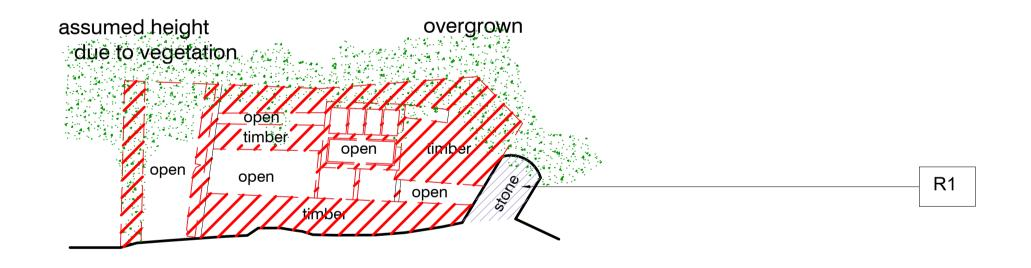
### 1.0 North Elevation

Scale 1:100 @ A3 / 1:50 @ A1



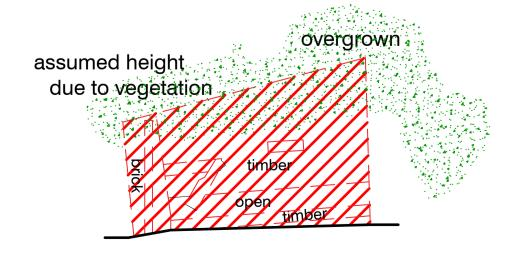
## 2.0 East Elevation

Scale 1:100 @ A3 / 1:50 @ A1



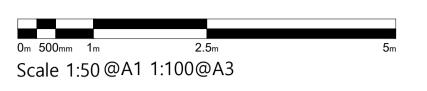
#### 3.0 South Elevation

Scale 1:100 @ A3 / 1:50 @ A1



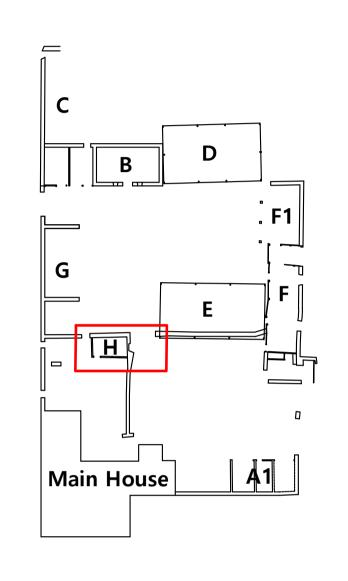
#### 3.0 West Elevation

Scale 1:100 @ A3 / 1:50 @ A1



## Key

**—** — Demolitions



# Repairs

R1 Carry out gapping repairs to wall, removing incongruous sections/cement capping and renewing with new limestone capping to match existing

A May23 AO JPM Revised following CO comments
- Apr22 AO JPM First issue

ISSUE DATE DRAWN CHECKED DESCRIPTION

PROJECT Stratfield Farm

OX5 1DL Kidlington

**CLIENT** Manor Oak Homes

JAMES MACKINTOSH ARCHITECTS

DESIGN / CONSERVATION / HISTORIC INTERIORS

E. studio@jmackintosh.com
T. 01608 692310 W. www.jamesmackintosharchitects.com

**DWG TITLE** 

Existing Elevations

STATUS Planning and LBC

**JOB/DWG No.** 219-118

**SCALE** 1:50@A1 1:100@A3**REVISION** A

Block H