

the play inspection company

Post Installation Report

Crest Nicholson

Blossom Field

Oxford Road, Bodicote, Banbury, Oxfordshire, OX15 4AQ











Unit 5, Glenmore Business Park, Blackhill Road, Poole, Dorset, BH16 6NL t- 01202 590675 e- info@playinspections.co.uk





Inspection Scope for RPII Inspection Methodology

This document outlines the RPII scope for inspections undertaken by the Inspectors listed as Annual Inspectors on the RPII Register of Inspectors when undertaking Indoor Annual, Outdoor Annual, Outdoor Operational and Outdoor Routine inspections.

Inspections are undertaken with reference to the standards listed in this preamble only; where no date for the standard is given it will be the standard that is current at the time of inspection except where overlap periods are granted by the standards committee when standards are updated. The information contained in reports is provided to assist the owner/operator in fulfilling their responsibilities as detailed in the relevant standard. Other standards referenced within the listed standards do not form part of the inspection, unless they are also explicitly listed here.

The following standards are relevant to all installations of equipment that are publicly accessible to users; this includes public parks, pay and play parks, schools, nurseries, public houses, holiday parks, indoor play centres, farm parks etc. All equipment used or employed in publicly accessible areas should meet with the requirements of the relevant standards (listed below):

BS EN 1176 Parts 1, 2, 3, 4, 5, 6, 10 & 11 Playground equipment intended for permanent installation outdoors & indoors.

BS EN 1176 Part 7 - 'Guidance on Installation, Inspection, Maintenance and Operation' (this document gives guidance to the owners/operators of the facility on the installation, inspection, maintenance and operation of playground equipment, excluding ancillary items).

In the United Kingdom the National Foreword forms an important part to the understanding and implementation of the recommendations set out in this document. It clarifies the application of the document within the UK as best practice guidance, as the document has been used since its initial publication. Therefore, in the UK this standard (BS EN 1176 – Part 7) contains no requirements and needs to be read and implemented as guidance, with the use of the term 'shall' therefore becoming a recommendation, as in the term 'should'.

Domestic play equipment falls outside of the scope of BS EN 1176 and has its own standards (BS EN 71 series – Safety of Toys). Where domestic equipment can be identified this will be acknowledged in the report but any comments concerning compliance will follow the requirements and recommendations of BS EN 1176.

When water play items, including spray parks, are inspected any comments concerning compliance within the inspection will refer to BS EN 176. We have not assessed these against the requirements of BS EN 17232 (Water play equipment and features).

Other equipment that is not clearly identified as unsupervised or domestic (natural play, self-build equipment etc.) will be assessed for compliance with the relevant standard listed below:

BS EN 15312 Free access multi-sports equipment

BS EN 14974 Skateparks

BS EN 16630 Permanently installed outdoor fitness equipment

BS EN 16899 Parkour equipment (plus RPII/API guidance notes)

Annual and Post Installation inspections will take into consideration compliance with these current standards, and defects related to wear and vandalism. Items not listed in the report have not been included in the inspection. The inspection will cover the playground equipment and the active area (that area which is obviously part of the playground), nominally up to three metres around, the fence line if closer, or other areas as agreed.

Operational inspections only take into consideration defects related to cleanliness, equipment ground clearances, ground surface finishes, exposed foundations, sharp edges, missing parts, excessive wear (of moving parts) structural integrity, wear and vandalism.

Routine visual inspections relate only to the most obvious defects such as broken or missing parts, litter, vandalism and issues created by severe weather conditions (the intention is to identify hazards created by storm damage).

All inspections are non-dismantling, non-destructive and do not include any structural, toxicology or impact assessments defined in the standard; however, the inspector will undertake a manual test for stability and if equipment fails under manual load, or any other hazard is identified as an unacceptable risk, the owner/operator will be notified as soon as practicably possible.

The inspector will access all reasonably accessible equipment and will assess all reasonably accessible parts above the standing surface. Where it is not possible to access parts of the equipment without employing an alternative means of access the report will record the action required by the owner/operator to ensure the continued safe use of the equipment.

Ancillary equipment will be assessed using the inspector's knowledge and experience of the standards named in this document. (Note: Ancillary items are not included in the specific equipment-type parts of the EN 1176 series; hence they are not assessed for compliance with EN 1176 series and are subject to a general safety assessment).

The owner/operator is responsible for the overall safety of the equipment and area.

The inspector will not undertake any of the following works unless specifically agreed in writing at the time of order:

Checking the depth and underlying structural integrity of any surface areas and/or carrying out any testing of the impact attenuating properties of any surfaces; the identification of any corrosion, rot or other deterioration in any apparatus or equipment other than by an external inspection; the inspection of any equipment (or part thereof) that is beneath the playing surface (loose-fill materials may be moved to expose foundations); tightening any bolts, hinges or other fixing devices on any apparatus or equipment; assessing or inspecting any electrical installations contained on any site and/or apparatus and/or equipment; assessing or inspecting any water supplies and/or water features and/or any associated computerised systems (including carrying out any programming); where planting or trees are mentioned in the report no assessments of toxicity, suitability or condition are undertaken – the owner/operator should have suitable inspections provided by a competent person.

The owner/operator should have a 'design risk assessment' provided by the manufacturer/designer of the area for the equipment and location in which the facility is installed.

The operator is responsible for managing risks of their provision and is required by law to carry out a 'suitable and sufficient assessment' of the risks associated with a site or activity. This inspection shall be considered as contributing to the operator's discharge of this responsibility.

The details contained within the report are a snapshot of the condition at the time of inspection only and subsequent events may affect the condition of the facility. Suggested remedial actions are based on the knowledge and experience of the inspector and/or that of the inspection company. The owner/operator should always seek the advice of the manufacturer or a competent person when undertaking repairs and/or modifications to equipment.

A full copy of the Play Inspection Company Ltd. Terms & Conditions is available on our website (www.playinspections.co.uk)

The operator is responsible for following the guidance of the relevant standards. The standards give guidance on the installation, inspection, maintenance and operation of the various types of facilities. The inspection guidance is listed in Table 1, with an indication of which parts will be included in an RPII Annual or Post-Installation Inspection. The relevant standards also contain additional parts which the operator should follow.

| Inspection recommendations of relevant standards Refer to relevant standards for full text | Annual Main | RPII Annual/ Post Installation Inspection |
|-----------------------------------------------------------------------------------------------|-------------|----------------------------------------------|
| 6.1 d) Overall levels of safety of equipment (see note 1) | ~ | ✓ [1] |
| 6.1 d) Overall levels of safety of foundations (see note 1) | ~ | V [1] |
| 6.1 d) Overall levels of safety of playing surfaces (see note 2) | ~ | ✓ [2] |
| 6.1 d) Compliance with the relevant parts of the standard and or risk assessment (see note 3) | ~ | ✓ [3] |
| 6.1 d) Effects of weather | ~ | ✓ |
| 6.1 d) Presence of rot, decay or corrosion (see note 1) | ~ | ✓ [1] |
| 6.1 d) Assessment of repairs made or added or replaced components (see note 4) | ~ | ✓ [4] |
| 6.1 d) Excavation or dismantling/additional measures | ~ | × |
| 6.2.1 Assessment of glass reinforced plastics (see note 5) | ~ | V [5] |
| 6.2.1 Inspection of one post equipment (see note 1) | ~ | ✓ [1] |
| 6.2.4 Undertaking the Operators inspection protocol | ✓ | × |

NB: The clause numbers in table 1 are taken from BS EN 1176 - Part 7:2020. The content is equally applicable to all other relevant standards listed herein. Playgrounds contain a range of equipment from different manufacturers and installed over a number of years; operators should implement any guidance provided by the manufacturer. Item specific detail is not readily available to RPII Playground Inspectors, whose report contributes to the operator's overall Annual Main Inspection as detailed in the relevant standards.

- [1] A manual test only is undertaken for stability. Wear and instability are only detectable where readily apparent without dismantling or destruction and without the use of tools, excavation or specialist equipment. Rot and corrosion are tested or with a hammer and/or steel rod. Decay in timber may exist which can only be found with specialist equipment.
- [2] Only the visible condition and dimensional compliance of surface extent is considered. Neither testing of impact attenuating properties nor measurement of the thickness of bound surfaces are undertaken on RPII annual inspections.
- [3] The inspection assesses compliance where this can be tested on site using manual methods without dismantling, destruction and without the use of tools or specialist equipment.
- [4] The operator should use manufacturer's recommended parts, or equivalent. We are unable to verify if such parts have been used, and any subsequent change in quality or performance.
- [5] Visible glass fibres will be noted in reports. The operator is responsible for repairs or replacement.

Risk Assessment Matrix

| | | | Scores in the report are multiplication factors of Likelihood x Severity | | | | | | |
|------------|-----------------------------------------------------------------------------------------|---|--------------------------------------------------------------------------|-----------------------------------------------------------------------------------------|---------------------------------------------------------------------------|-----------------------------------------------------------------------------------|----------------------------------------------------------------------------|----------------------------------------------------------------------------------|--|
| | | | Severity>> | | | | | | |
| Likelihood | Very High probability, if the situation is not addressed an accident is almost certain. | 5 | Very High | VL (5) | L (10) | M (15) | H (20) | VH (25) | |
| | High probability an accident is probable without any added factor. | 4 | High | VL (4) | L (8) | M (12) | H (16) | H (20) | |
| | Moderate probability an incident is foreseeable. | 3 | Moderate | VL (3) | L (6) | L (9) | M (12) | M (15) | |
| | Some probability, requires a combination of factors to take place. | 2 | Low | VL (2) | VL (4) | L (6) | L (8) | L (10) | |
| | No significant probability; lightning strike, freak accident. | 1 | Very Low | VL (1) | VL (2) | VL (3) | VL (4) | VL (5) | |
| | | • | | Very Low | Low | Moderate | High | Very High | |
| | THE PLAN | | | 1 | 2 | 3 | 4 | 5 | |
| | NA 9 th Co. The ECLION | | | No injury likely e.g. damaged or soiled clothing, minor bruising, grazes | Minor injury, laceration or bruising requiring first aid only | Injury requiring medical intervention e.g. cuts requiring stitches | Serious injury including concussions or fracture of long bones | Severe injury involving a potential life changing injury or fatality | |
| Se | | | | | | Severity>> | | | |

Note 1: The total risk scores included within our reports are a multipication factor of the calculated Likelihood and Severity of each finding. Both Likelihood and Severity are given a number between 1 - 5 as shown on the matrix above and these two numbers are then multiplied together to give the total risk score that is shown against defects on the report. Total risk scores can be divided in both directions, i.e. a total risk score of 12 could be a Likelihood (3) x Severity (4) or Likelihood (4) x Severity (3).

Note 2: When we inspect we only see a snapshot of the current condition of the equipment. It is the operators responsibility to ensure that there is a continuing level of maintenance to keep the equipment in good working order and the site fit for use.

Equipment has been assessed to the following standards where relevant:

BS EN 1176 Parts 1-11 (Playground equipment and surfacing)

BS EN 14974 (Facilities for users of roller sports equipment)

BS EN 15312 (Free access multi-sports equipment)

BS EN 16899 (Parkour Equipment)

BS EN 16630 (Outdoor Fitness Equipment).



Blossom Field

Inspection Ref: 1667769 Site Ref: 90333

Inspected: 20-May-2022 - 07:47 by Kyle Warrington RPII Annual Inspector

Risk Assessment: 12 Moderate Risk



Location:

The site is located in an area of public open space and is overlooked by a number of properties in the local community. **Disabled Access:**

Generally accessible; an area accessible to most.





6 - Low Risk

Site General Item: Manufacturer: Owner/Operator

Surface Type: N/A **Item Quantity:** 1 **Equipment Compliance:** N/A Surface Area Compliance: N/A

2 **Total Findings:**



Finding 1

Finding 2

It is recommended that signage, with information including and emergency contact details are provided for the facility - growth

There is weed / vegetation growth on, between, or around the site address, contact information for maintenance issues the edges of the surfacing - Remove weed / vegetation

Provide in accordance with the recommendations



8 - Low Risk

Gate - Combination Item: Manufacturer: Not Identified Surface Type: Mixed Surface

Item Quantity: 1 **Equipment Compliance:** N/A Surface Area Compliance: N/A

Total Findings: 2



Finding 1

Finding 2

The gate is closing too quickly (less than 4 seconds) - Take corrective action to ensure that the gate closes in 4-8

seconds

There is no padlock on the maintenance gate - Provide a padlock to secure the gate





0 - Risk Assessment not Undertaken

Item:Fence - Bow TopManufacturer:Not Identified

Surface Type: Grass Item Quantity: 1
Equipment Compliance: N/A
Surface Area Compliance: N/A

Total Findings: 1



Finding 1

NOTE - a section of fence is incomplete - Complete the installation



4 - Very Low Risk

Item: Bench
Manufacturer: Not Identified

Surface Type: Bonded Rubber Mulch

Item Quantity:2Equipment Compliance:N/ASurface Area Compliance:N/A

Total Findings: 1



Finding 1

This item is satisfactory - no work required -





4 - Very Low Risk

Item:Litter BinManufacturer:Broxap

Surface Type: Bonded Rubber Mulch

Item Quantity:2Equipment Compliance:N/ASurface Area Compliance:N/A

Total Findings: 1



Finding 1

This item is satisfactory - no work required -



8 - Low Risk

Item:Gate - Self ClosingManufacturer:Not Identified

Surface Type: Bonded Rubber Mulch

Item Quantity:1Equipment Compliance:N/ASurface Area Compliance:N/A

Total Findings: 1



Finding 1

The gate is closing too quickly (less than 4 seconds) - Take corrective action to ensure that the gate closes in 4-8 seconds





5 - Very Low Risk

Item: Multi Play (Junior)

Manufacturer: Vinci Play

Surface Type: Bonded Rubber Mulch

Surface Nominal Depth: 50mm

Item Quantity:1Equipment Compliance:NoSurface Area Compliance:YesTotal Findings:2



There is/are bolt cap covers missing or damaged on the item - Replace missing or damaged bolt cap covers



Finding 2

The item fails to meet the requirements of BS EN 1176 Part 1 4.2.7.2 for head and neck entrapment in the frame - Refer to the manufacturer / contractor



6 - Low Risk

Item:RoundaboutManufacturer:Vinci Play

Surface Type: Bonded Rubber Mulch

Surface Nominal Depth: 60mm

Item Quantity:1Equipment Compliance:NoSurface Area Compliance:YesTotal Findings:1



Finding 1

The distance between the underside of the roundabout platform and the playing surface is less than 60mm and contravenes the requirements of BS EN 1176 Part 5 which requires that the distance be maintained between 60mm-110mm for the entire circumference of the roundabout (measurement between the surface and the underside of the roundabout platform is 50mm) - Refer to the contractor





8 - Low Risk

Item: 1 Bay Mixed Seat, 1 Cradle, 1 Flat

Manufacturer: Vinci Play

Surface Type: Bonded Rubber Mulch

Surface Nominal Depth: 60mm

Item Quantity: 1

Equipment Compliance: Yes
Surface Area Compliance: Yes
Total Findings: 1



A number of shackle fixing(s) have worked loose - Secure all loose fixings





6 - Low Risk

Item:See SawManufacturer:Vinci Play

Surface Type: Grass Matrix Tiles

Item Quantity:1Equipment Compliance:YesSurface Area Compliance:Yes

Total Findings: 2



Finding 1

Finding 2

There is no identification label affixed to the equipment -

Provide an identification label

The tyre dampener is damaged - Refer to the contractor





10 - Low Risk

Basket Swing - Type 1 Item:

Manufacturer: Vinci Play

Surface Type: **Grass Matrix Tiles**

Item Quantity: 1 **Equipment Compliance:** Yes Surface Area Compliance: Yes

Total Findings: 1



Finding 1

A number of shackle fixing(s) have worked loose - Secure all loose fixings

3 4 - Very Low Risk

Item: Overhead Rotator

Manufacturer: Vinci Play

Grass Matrix Tiles Surface Type:

Item Quantity: 1 **Equipment Compliance:** Yes Surface Area Compliance: Yes

Total Findings: 1



Finding 1

This item is satisfactory - no work required -



<u>1</u>2

12 - Moderate Risk

Item:Climbing FrameManufacturer:Vinci Play

Surface Type: Grass Matrix Tiles

Item Quantity:1Equipment Compliance:NoSurface Area Compliance:Yes

Total Findings: 2



Finding 1

NOTE - There are fixings missing on a climbing net (currently secured by cable ties) - Complete the installation

Finding 2

There is/are finger entrapment/s in the frame due to missing inserts and the item fails to meet the requirements of BS EN 1176 Part 1 4.2.7.6 Entrapment of fingers - Replace the missing inserts to remove the entrapment



Findings information

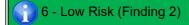


maintenance issues and emergency contact details are

provided for the facility







Ancillary Items - Site General Risk Level: L - Low Risk Item: Surface:

Manufacturer: Owner/Operator





Finding: There is weed / vegetation growth on, between, or Action: Remove weed / vegetation growth around the edges of the surfacing

8 - Low Risk (Finding 1)

Item: Gates - Gate - Combination Risk Level: Manufacturer: Not Identified



L - Low Risk Surface: Mixed Surface



Finding: The gate is closing too quickly (less than 4 seconds)

Action: Take corrective action to ensure that the gate closes in 4-8 seconds







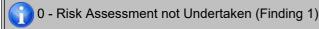
Item:Gates - Gate - CombinationRisk Level:L - Low RiskManufacturer:Not IdentifiedSurface:Mixed Surface





Finding: There is no padlock on the maintenance gate

Action: Provide a padlock to secure the gate



Item: Fences - Fence - Bow Top Risk Level: N - Risk Assessment not Undertaken







Finding: NOTE - a section of fence is incomplete

Action: Complete the installation



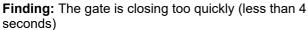




Gates - Gate - Self Closing Risk Level: L - Low Risk Item:

Manufacturer: **Bonded Rubber Mulch** Not Identified Surface:







Action: Take corrective action to ensure that the gate closes in 4-8 seconds

4 - Very Low Risk (Finding 1)

V - Very Low Risk Item: Activity Equipment - Multi Play (Junior) Risk Level: Bonded Rubber Mulch Manufacturer: Vinci Play Surface:



Finding: There is/are bolt cap covers missing or damaged Action: Replace missing or damaged bolt cap covers on the item









Item:Activity Equipment - Multi Play (Junior)Risk Level:V - Very Low RiskManufacturer:Vinci PlaySurface:Bonded Rubber Mulch









Finding: The item fails to meet the requirements of BS EN 1176 Part 1 4.2.7.2 for head and neck entrapment in the frame

Action: Refer to the manufacturer / contractor







Item: Rotor Play - Roundabout Risk Level: L - Low Risk

Manufacturer: Vinci Play Surface: Bonded Rubber Mulch





Finding: The distance between the underside of the roundabout platform and the playing surface is less than 60mm and contravenes the requirements of BS EN 1176 Part 5 which requires that the distance be maintained between 60mm-110mm for the entire circumference of the roundabout (measurement between the surface and the underside of the roundabout platform is 50mm)

Action: Refer to the contractor







Item: Swings - 1 Bay Mixed Seat, 1 Cradle, 1

Flat

Manufacturer: Vinci Play

Risk Level: L - Low Risk

Surface: Bonded Rubber Mulch







Finding: A number of shackle fixing(s) have worked loose

Action: Secure all loose fixings



















Item: Swings - Basket Swing - Type 1

Manufacturer: Vinci Play

Risk Level: L - Low Risk
Surface: Grass Matrix Tiles







Finding: A number of shackle fixing(s) have worked loose

Action: Secure all loose fixings





12 - Moderate Risk (Finding 1)

Item:Activity Equipment - Climbing FrameRisk Level:M - Moderate RiskManufacturer:Vinci PlaySurface:Grass Matrix Tiles









Finding: NOTE - There are fixings missing on a climbing net **Action:** Complete the installation (currently secured by cable ties)



5 - Very Low Risk (Finding 2)

Item:Activity Equipment - Climbing FrameRisk Level:V - Very Low RiskManufacturer:Vinci PlaySurface:Grass Matrix Tiles







Finding: There is/are finger entrapment/s in the frame due to missing inserts and the item fails to meet the requirements of BS EN 1176 Part 1 4.2.7.6 Entrapment of fingers

Action: Replace the missing inserts to remove the entrapment