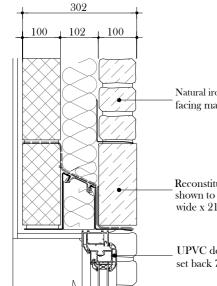
STONE ELEVATION HEAD STYLE 2



WINDOW HEAD

100

102

302

WINDOW CILL

100

Natural ironstone facing material

Reconstituted stone Head. Profile shown to be 100mm wide x 215mm high

UPVC double glazed window set back 75mm within reveal

UPVC double glazed window

set back 75mm within reveal

reveals either side.

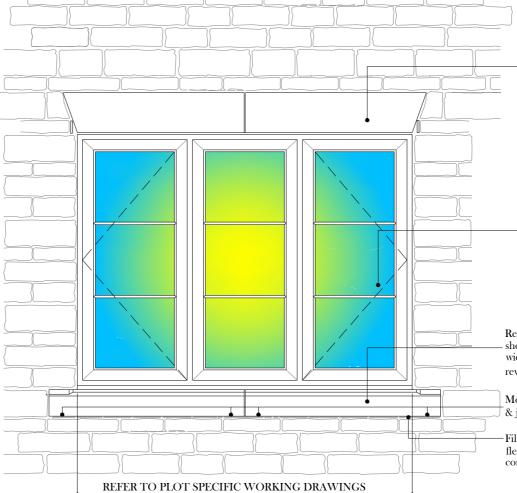
Natural ironstone

facing material

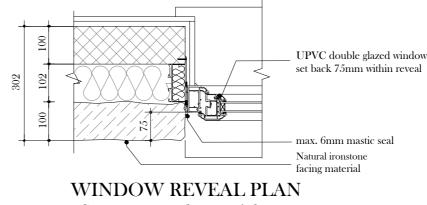
Reconstituted stone cill. Cill profile

shown to be Bullnosed Cill 150mm

wide x 140mm high built 150mm into



TYPICAL STONE ELEVATION WITH TWO PIECE STONE CILL AND LINTEL



- Stone external material

Plot 6, 15,16 PLANNING DETAIL - NOT FOR CONSTRUCTION

Reconstituted stone Head. Profile shown to be 150mm wide x 215mm high

REFER TO PLOT WORKING DRAWING FOR HOUSE TYPE WINDOW STYLE

Balanced casement UPVC double glazed window set back 75mm within reveal with externally fixed plant on glazing bars

Reconstituted stone cill. Cill profile - shown to be Bullnosed Cill 150mm wide x 140mm high built 150mm into reveals either side.

Mortar bed under stools & joints.

Fill open section with flexible material on completion of structure.

