

Ref: MDR/J4417a

28th August 2020

Caterquip Ventilation Ltd

Unit 1 Triumph House

Rigby Close

Heathcote Industrial Estate

Warwick

CV34 6TL

Dear Sirs

Re: Lion At Wendlebury, Wendlebury, OX25 2PW - Proposed Kitchen Supply & Extract Ventilation Systems - External Noise Assessment

Further to the receipt of your ventilation system design information, we are pleased to forward our noise assessment for the proposed kitchen supply & extract ventilation systems as follows:-

We visited the site on 24/8/20 to inspect the proposed location for the new kitchen ventilation system and measure the background noise level. The proposed ventilation systems will be located primarily within the existing single storey kitchen building, with the nearest residential window at approximately 30m distance from the fresh air intake and the extract discharge, the residential location being a house just beyond the northern site boundary. The kitchen operation is until 22.30hrs. At 22.30hrs the background noise at the northern site boundary close to the nearest house was 44.0dB Lago 1hr; the background level was created primarily by constant distant road traffic on the a A41 dual carriageway at approximately 250m and the M40 motorway at approximately 1000m. The background noise measurement was taken in satisfactory weather conditions, with no signification wind, no precipitation and no site plant noise.



Ref: MDR.J4417a

The instrumentation used for the measurements was a Rion NL-52 precision grade real time analysing sound level meter, serial number 00976220. The RTA was calibration checked before and after the measurements and seen to be correct. Please see attached current certification for the instrument.

The design criterion we advise to be applied to the proposed ventilation systems external noise measured outside the nearest residential windows is 10dB below the prevailing background Lago 1hr value of 44dB, equating to no more than 34dBA.

For the proposed kitchen extract ventilation system, the fan discharge silencer advised would be a circular silencer without pod, typically 500mm i/d x 650mm o/d x 1000mm long. The silencer should reduce the radiated discharge noise to approximately 24dBA @ 30m distance.

For the proposed kitchen supply air ventilation system, the fan intake silencer advised would be a circular silencer without pod, typically 400mm i/d x 550mm o/d x 400mm long. The silencer should reduce the radiated intake noise to approximately 21dBA @30m distance.

The combine extract discharge noise and supply intake noise at the nearest residential window equates to only 26dBA which is 18dBA below the measured background noise level at the site boundary, indicating that the proposed ventilation system externally radiated noise will be inaudible at the nearest residential property at 30m distance.

In addition, the fan and ductwork system should be supported off the building structure using antivibration mounts/hangers to avoid vibration transmission into the building structure.

We have attached our noise level design calculation sheets and supporting information for your reference.



Ref: MDR/J4417a

We trust the noise assessment meets with your approval and we remain.

Yours faithfully



M D Randall BSc(Eng) CEng MCIBSE MIOA







CERTIFICATE OF CALIBRATION



Certificate Number: UCRT19/1983

Page

Approved Signatory

K. Mistry



Date of Issue: 04 September 2019

Issued by:

ANV Measurement Systems

Beaufort Court 17 Roebuck Way Milton Keynes MK5 8HL

Telephone 01908 642846 Fax 01908 642814

E-Mail: info@noise-and-vibration.co.uk

Web: www.noise-and-vibration.co.uk Acoustics Noise and Vibration Ltd trading as ANV Measurement Syste

Customer **ANV Measurement Systems**

> **Beaufort Court** 17 Roebuck Way Milton Keynes MK5 8HL

Order No.

ANV MS HIRE

Description Identification Sound Level Meter / Pre-amp / Microphone / Associated Calibrator Manufacturer Instrument

Type

Serial No. / Version

Rion Rion

Rion

Sound Level Meter **Firmware**

NL-52

00976220

Rion

Pre Amplifier

NH-25 UC-59 76337

2.0

Rion

Microphone Calibrator

NC-74

15747 34536109

Calibrator adaptor type if applicable

NC-74-002

Performance Class

Test Procedure

TP 2.SLM 61672-3 TPS-49

Procedures from IEC 61672-3:2006 were used to perform the periodic tests.

Type Approved to IEC 61672-1:2002

YES

Approval Number

21.21 / 13.02

If YES above there is public evidence that the SLM has successfully completed the applicable pattern evaluation tests of IEC 61672-2:2003

Date Received

27 August 2019

ANV Job No.

UKAS19/08564

Date Calibrated

04 September 2019

The sound level meter submitted for testing has successfully completed the class 1 periodic tests of IEC 61672-3:2006, for the environmental conditions under which the tests were performed. As public evidence was available, from an independent testing organisation responsible for approving the results of pattern evaluation tests performed in accordance with IEC 61672-2:2003, to demonstrate that the model of sound level meter fully conformed to the requirements in IEC 61672-1:2002, the sound level meter submitted for testing conforms to the class 1 requirements of IEC 61672-1:2002.

Previous Certificate

Dated

Certificate No. UCRT18/2027

Laboratory 0653

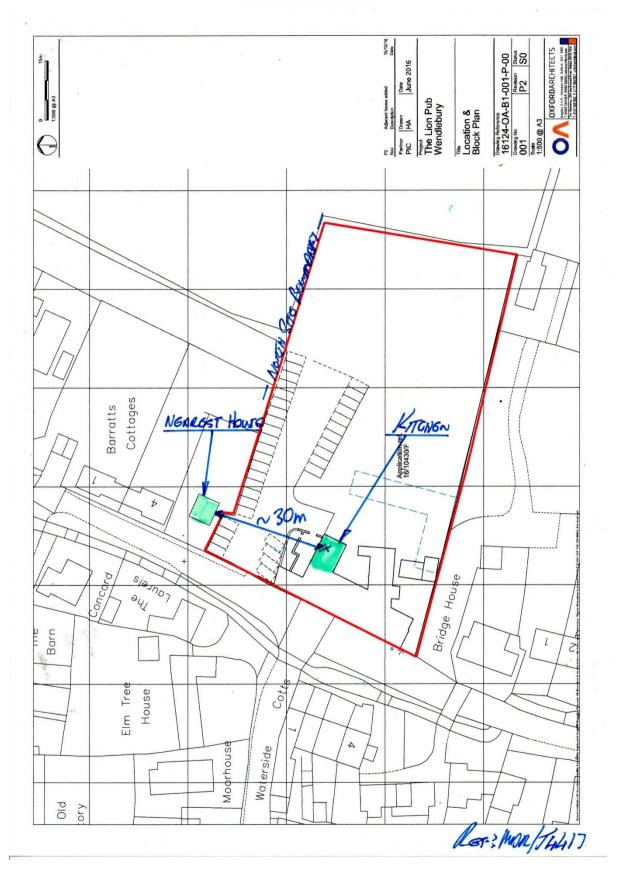
09 October 2018 This certificate is issued in accordance with the laboratory accreditation requirements of the United Kingdom Accreditation Service. It provides traceability of measurement to the SI system of units and/or to units of measurement realised at the National Physical Laboratory or other recognised national metrology institutes. This certificate may not be reproduced other than in full, except with the prior written approval of the issuing laboratory.



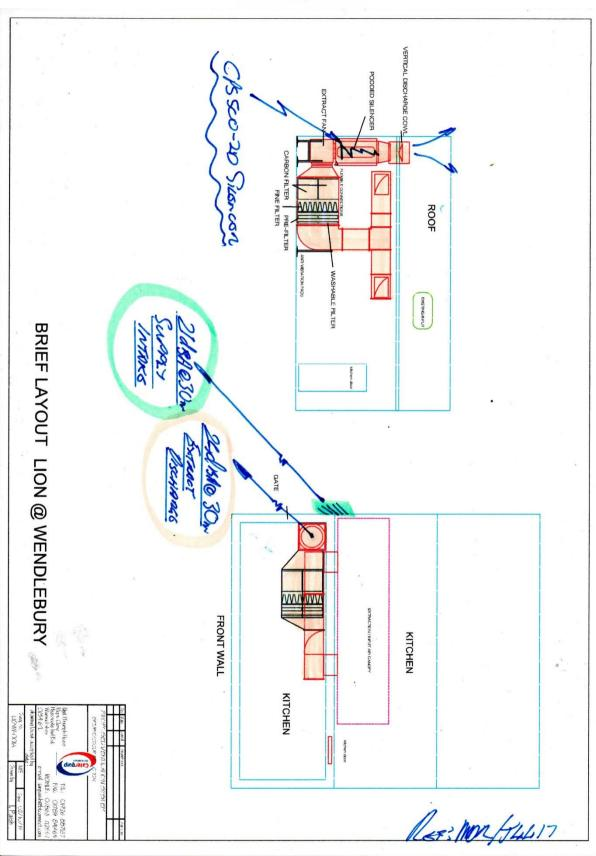
CERTIFICATE OF CALIBRATION UKAS Accredited Calibration Laboratory No. 0653 Certificate Number UCRT19/1983 Page 2 of 2 Pages

Sound Level Meter Inst					e soun	d leve	ls ind	licated.		
SLM instruction manual tit	le Sound Lev	el Meter	NL-42 / N	52						
SLM instruction manual re	ef / issue		11-03							
SLM instruction manual se	ource	N	lanufacture	r						
Internet download date if a	applicable		N/A							
Case corrections available	9		Yes							
Uncertainties of case corr	ections		Yes							
Source of case data		N	lanufacture	r				(
Wind screen corrections a	vailable		Yes							
Uncertainties of wind scre			Yes							
Source of wind screen date		N	lanufacture	r						
Mic pressure to free field	corrections		Yes							_
Uncertainties of Mic to F.F	. corrections		Yes							
Source of Mic to F.F. corre	ections	N	lanufacture	r						
Total expanded uncertain	ties within the requ	irements of	of IEC 6167	2-1:200	02	Yes				
Specified or equivalent Ca	alibrator		Specified							
Customer or Lab Calibrate	or	La	ab Calibrato	r						
Calibrator adaptor type if a	applicable		NC-74-002							
Calibrator cal. date	•	04 S	eptember 2	019						
Calibrator cert, number		U	CRT19/197	4						
Calibrator cal cert issued	by		0653							
Calibrator SPL @ STP	-,	g	93.97	dB	Calibra	ation re	eferen	ce sound pre	ssure level	
Calibrator frequency			01.86	Hz				requency		
Reference level range			- 130	dB	Cullor	ation o	TOOK I	requeries		
					- LI - 0 \	A/:	\L:=14	WS-15		_
Accessories used or corre Note - if a pre-amp extens										
				T			<u> </u>	р.		
Environmental conditions			Start		End			0.20 %	7	
	Temperature		22.58		22.54		±	0.30 °C 3.00 %RH	-	
	Humidity		42.8 00.38	-	45.8 100.35		±		-	
	Ambient Pressure						±	0.03 kPa	J	
Response to associated C	Calibrator at the en	vironment	al condition	s above	Э.					
Initial indicated level		dB		usted in			- 8	94.0	dB	
The uncertainty of the ass	ociated calibrator	supplied w	ith the soul	nd level	meter	±		0.10	dB	
Self Generated Noise	This test is curren	tly not per	formed by	his Lab).					
Microphone installed (if re	quested by custom	er) = Les	s Than		N/A		dB .	A Weighting		
Uncertainty of the microph	none installed self	generated	noise ±		N/A		dB			
Microphone replaced with	electrical input de	vice -	UR =	Under	Range	indicat	ted	1		
Weighting	A		C				7	<u> </u>		
	1.7 dB UR	15.3	3 dB	UR	21	.6	dB	UR		
Uncertainty of the electrical	al self generated n	oise ±			0.12		dB			
The reported expanded up	certainty is based	on a stan	dard uncert	ainty m	ultiplie	d by a	cover	age factor k =	2 providin	a
a coverage probability of a								-	The Court of the C	9
UKAS requirements.	pproximatory our		, o. i.a							
For the test of the frequen	cv weightings as n	er paragra	aph 12. of II	C 616	72-3:20	006 the	e actua	al microphone	e free field	
response was used.	of troignings as p	o. pa.ag.								
The acoustical frequency	tests of a frequenc	v weightin	n as ner na	ragran	h 11 of	IFC 6	1672-3	3:2006 were	carried out	
using an electrostatic actu		y weightin	ig do poi po	rug up		1200		J.2000 WOIO (arriod out	
			END							
Calibrated by: B Ba	adan		LIAD							R 2
Calibrated by: B. Bo Additional Comments	guan The results on this	certificat	e only relat	e to the	items	calibra	ted as	identified ab		. 2
None	THE RESURE OF URE	Goranical	orny relati		noma	Janbia	Lou de	naomineu au		












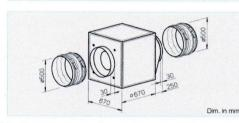
500 mm ø GigaBox centrifugal fan

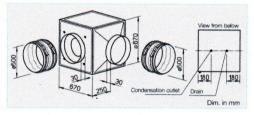


Helios









Special features of types **GB T120**

- Designed for moving dirty, humid and hot air volumes up to max. 120° C.
- Motor located outside of air flow.
- Temperature insulated partition panel between motor and impeller, lined with 20 mm thick. flame-retardant mineral wool. Easily accessible motor and im-
- peller unit, removable without disassembling the system com-ponents.
- Inspection cover with handle. simply remove for cleaning and maintenance.
- Condensate collector with con-densate spigot included in delivery. Drill hole for rain drainage (accessories) for outdoor instal-lation is prepared.

Assembly GB T120

Installation must be carried out with condensation discharge showing downward. Flexible assembly by three possible cen-trifugal discharge directions via the discharge adapter. Outdoor installation is possible using outdoor cover hood and external weather louvers (acces-

Centrifugal on both sides, free discharge

■ Feature Assembly of types GB

Arbitrary installation position and flexible assembly by five possible discharge directions via the discharge adapter. For wall mounting the wall bracket (accessories) have to be used. Outdoor installation is possible using outdoor cover

hood and external weather lou-

Specification of both types

Casing Self-supporting frame construction from aluminium hollow profiles. Double-walled side panels from galvanised sheet steel, lined with 20 mm thick tempera-ture insulating and flame-retardant mineral wool. Intake cone for ideal inflow as well as spigot and flexible sleeve (for the respective max, permissible air flow temperature) for duct con-nection. With discharge adapter (from square to circular) on the pressure side for low-loss discharge and flexible sleeve to reduce vibration transmission.
Simple positioning by standard crane hooks.

Impeller

Smooth running backward curved aluminium centrifugal impeller highly efficient and direct driven. Energy efficient with a low noise development. Dynamically balanced togethe with the motor to DIN ISO 1940 Pt.1 – class 6.3.

Maintenance-free external rotor motor or IEC-standard motor protected to IP 54. With ball bearings and interference-free

Electrical connection Standard terminal box (IP 54) fitted on the motor: with GB T120 fitted on the motor support plate.

Туре	Ref. no.	Air flow volume (FID)	R.P.M.	Sound press. case breakout	Motor power (nominal)	tuil load	rrent speed controlled	Wiring diagram	tempe	n air flow erature controlled	Weight (net) kg	W	th	rmer cont with mot. pro		unit	tor protection using the al contacts	
		V m ³ /h	min ⁻¹	dB(A) in 4 m	kW	A	Α	No.	+°C	+°C	kg	Type	Ref. no.	Туре	Ref. no.	Туре	Ref. no.	
1 Phase motor,	230 V /	1 ph. / 50 H	z, capacitor	motor, protei	ction to IP 5	4												
GBW 500/4	5517	8321	1401	47	1.50	6.70	9.60	865	65	55	61	MWS 1	0 1946	TSW 10	1498	MW 1)	1579	-
2 speed motor,	3 Phase	motor, 400	V / 3 ph. / 5	60 Hz, Y/△ wi	iring, protec	tion to IP 54												7
GBD 500/4/4	5518	8000/9200	1075/1340	45	0.97/1.45	1.60/2.80	2.90	867	50	50	57	RDS 7	1578	TSD 5,5	5 1503	MD	5849	
1 Phase motor,	230 V /	1 ph. / 50 H	z, capacitor	motor, protec	ction to IP 5	4												
GBW 500/4 T12	0 5776	8345	1340	45	1.40	6.1	7.0	301	120	100	75	MWS 1	0 1946		_		_	
2 speed motor,	3 Phase	motor, 400	V / 3 ph. / 5	60 Hz, Y/△ wi	ring, protec	tion to IP 54												
GBD 500/4/4 T1	20 5777	7320/8350	1120/1370	45	0.95/1.30	1.60/2.50	2.5	947	120	110	75	RDS 4	1316	TSD 3,0	1502	MD	5849	
1) incl. operation s	vitch																	


256

Res: Mar/ 54417



Helios

GigaBox centrifugal fan 500 mm ø



Information	Page
Information for planning General techn. informati	10 on on,
speed control	15 on
Accessory-Details	Page
Speed controller and full	
motor protection unit	525 on

Par: Non/ 54417



CBM 10/10 6P RE VR

515 W IP55

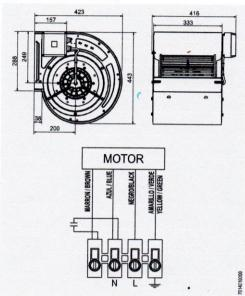


Características Characteristics

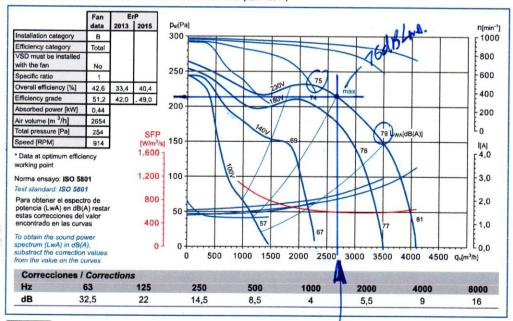
maracteristics	
Tensión Voltage	1 230V 50Hz
Tipo motor Motor type	1V 1S IP55 cl.F
Velocidad Speed	6 polos 6 poles
Potencia motor Motor power	515 W
Intensidad absorbida máxima Maximum absorbed current	3,4 A
Condensado r Capacitor	18 F/450V
Temperatura del aire Air temperature	-20°C <t<+40°c< td=""></t<+40°c<>
Peso Weight	17,5 kg
Código ventilador Fan code number	5128982700 (MP)
Código motor Motor code number	9096000418

SUPPLY DIR FAN

Dimensiones y conexiones Dimensions and wiring



Curvas características / Performance curves (02/04/2014)



0.737 m/se 254 h ~ ~ 76dB40



asim Spect D

THE LION AT WONDLEBURY -	LIA	63	125	250	500	lk	2h	4k	Sk
	<u> </u>	-	-					-	
SARAGI FAR, AKLIUS GBWSC	0/4	ļ_,				<u> </u>		The state of the s	
EXHAUST LWA		/	72	75	76	A STATE OF THE PARTY OF THE PAR	75	7	67
5009 DISCHAREGE 0.196m2 BI	1	/	5	1	0	0	0	0	0
Lune DISCHARGE		/	-	74			75		67
Lw > Lp @ 30m			37	37	37	37	37	37	37
Homisphonical RODATIM		<u></u>							
4p.@ 30m			30	37		41	38		4
	CONT. MICH. CO.			38		43		40	30
	Name of the Assess				4			40	
	-				-	4	Els,	1/	
					-				
SILENCER RECUMOD									
CS 500-20 CIRCULAR	and the same		10	17	28	30	30	28	23
SILONGER WITHOUT POD			20	20	11	1)	8	8	Z
500mm1/0 x 650mm9/0				23		14		11	7
× 1000 ann Long					24			12	
LARCE 30m WITH FAN	1)130	NAP	46 5	7120n	con	24	dis.	1/	7
							1		
			1,	Warren Delarante					
A CONTRACTOR OF THE CONTRACTOR									
Appleanance are not as present an area and a second as									
And a second sec		,							
The state of the s		and the same of							of Lipsons
The state of the s		-					**************************************		

PET: WARTSHAIT



Ossian Succe (2)

AS LION AT WONDLESURY -	LIA	63	125	250	500	ik	24:	4k	Sk
MPPL7 For S+P CBm 10/10	SPY	26 V	R				and commenders	and the second second	
Toron Lun		76	76	76	76	76	76	76	76
CORRECTIONS		32	22	14	8	4	5.	9	16
FRA INTAKE LWA		44	64	62	68	72	71	67	60
400mm x400m Loures					-		-		The same of the sa
0.16m2 ER		10	6	2	0	0	0	0	0
Lun @ Winks Lowns		34	58	60	68	72	71	67	60
Ling 30m		37	37	37	37	37	37	37	37
HomispHenionz FADINIVA								all desired to	,
Lp030m		0	21	23	3/	35	34	30	23
/4			21		32		38	1	31
				32				391	
						40	dis	1	
SLEACER ROUMED		and the state of t			ALVOYAGE EX MESS		1	1	
CS 400-10 GROWN		2	7	9	13	23	25	21	17
uncon artiput to Loomin /)	0	14	14	16	12	9	9	6
50 mm 10/0:0 400 mm Leans			16		18		14		11
and the state of t				19		-		16	
PA @ 30m WIN FOR /N	TOK	-5	126n			260	RBA	-	
1							1		
Annual responsibility and the state of the s									
OMBINED SWEET INTO	VE	14	-	TI	e M	nee	0	302	
UNITED JONES INTO	ابع	I	~ IVAN	1.4//	SUPIKI	CME	W		_
\$1.45 MIN 3.00 (1.45 LANS CARREST CARREST CARREST CONTINUES (1.45 LANS CARREST	= 1	17+	2	4	=	26	-RBA	1	
The state of the s	- 1							-	