
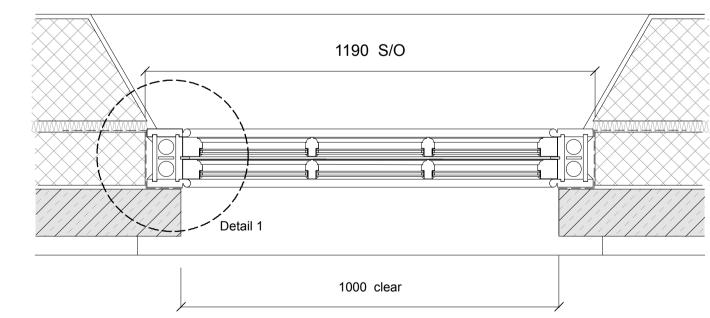
Scale: 1:10



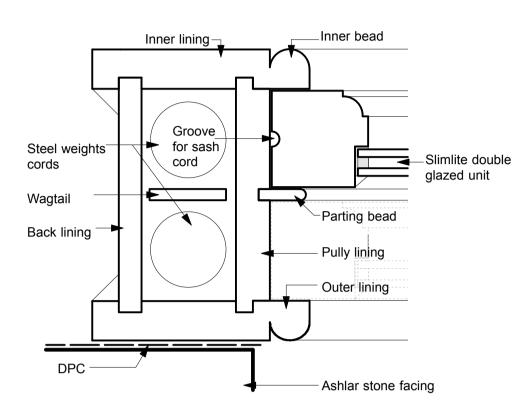




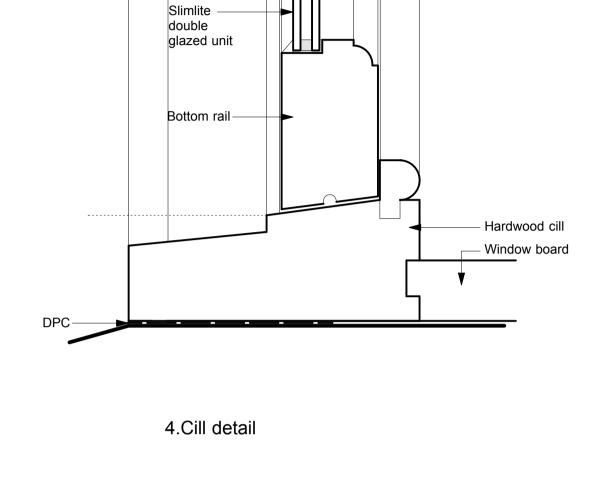
Section

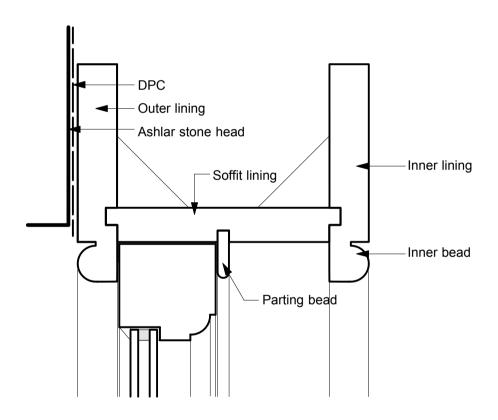
Plan

## Scale:1:2

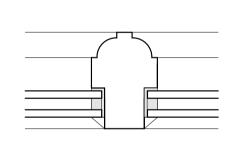


1. Jamb & Stile detail

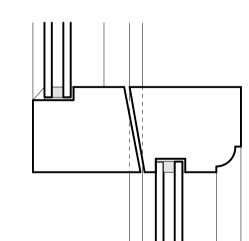





2.Head & Top rail detail



Glazing bar detail



3. Meeting rails detail



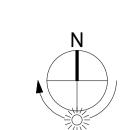
Project Address | Muddle Barn Farm, Sibford Gower, Oxon, OX15 5RY

Rev. A

Project Description Replacement Dwelling

Drawing No. **1759.125** 

Drawing Title Planning window detail



This drawing is to be read in conjunction with other consultants drawings

Check site conditions prior to commencement of work
Discrepancies must be reported directly to the Architect
Do not scale off drawing, use figured dimensions only
This drawing may be issued in colour, and may be a non-standard paper size

General Notes: