







Appendix 13.1

FIGURES



-  Site Boundary
-  2km Radii from Site Boundary
-  Administrative Boundary






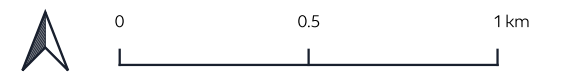
Project	Land at J10 M40
Drawing Title	Site Location Plan
Scale	1:20,000 @ A3
Figure No.	13.1
Date	August 2021
Checked	ECW/RM



WeWork Offices, 30 Stamford Street, Southbank, London, SE1 9LQ
 T: 020 393 494 70 E: info@tylergrange.co.uk W: www.tylergrange.co.uk



-  Site Boundary
-  2km Radii from Site Boundary
-  Administrative Boundary



Project	Land at J10 M40
Drawing Title	Site Context
Scale	1:20,000 @ A3
Figure No.	13.2
Date	August 2021
Checked	ECW/RM



WeWork Offices, 30 Stamford Street, Southbank, London, SE1 9LQ
 T: 020 393 494 70 E: info@tylergrange.co.uk W: www.tylergrange.co.uk