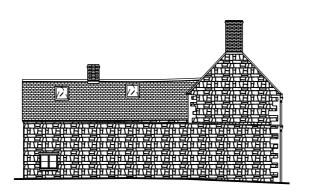


GROUND FLOOR PLAN FIRST FLOOR PLAN SECOND FLOOR PLAN ROOF PLAN

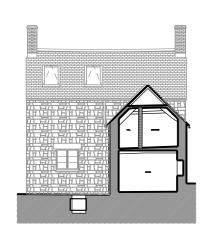


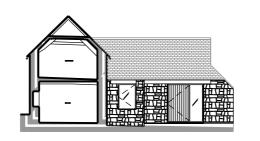






SECTION AA SECTION BB SECTION CC SECTION DD





SECTION EE SECTION FF

McLaren.Excell

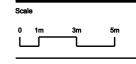
e Plaza, 535 Kings Road, London, SW10 0SZ 0203 598 0673 E: studio@mclarenexcell.com

General No Unless ind

Unless Indicated in status, this drawing is for information only, Any discrepancies found between their develope and other documents should be inferred immediately the consultants. The Contractor to solvies on all details and ensure establity and setuppid or consultants. The Contractor to check all dimensions on this and relates the support of the construction. The Contractor to check all dimensions on this and relates the extraction. The Contractor to check all dimensions on this and relate these dimensions. The Contractor to proper say discuspancies to Designen point to report any discuspancies to Designen point to regulations and contractions from the contraction and to Service Explorest's details. All structure to Structural Explorest country with currents Building and Fire Regulations. Deservices should be removed from currency immediately a revised events in Islands.

No dimensions to be scaled from this drawing - use figured dimensions only, dimensions to be checked on site, any discepencies found between this drawit and other documents should be referred immediately to the consultants. All dimensions in mm.

* This drawing is Copyright @ McLaren Excell Ltd.





PLANNING

Issue Revision	Comments	Date
PL3		07 07 15
PL2		23 10 14
PL1		05 09 14

Project

Chancel Cottage, OX25 4SF

Scale	Drawn By	Date
1:200 @ A3	EO	12 05 14

Drawing Title

Proposed GA's

Drawing

059_1_301 PL3