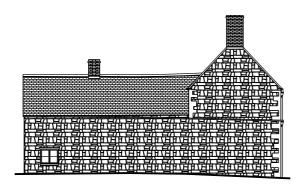
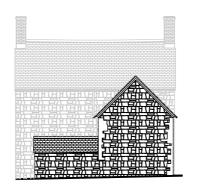


GROUND FLOOR PLAN SECOND FLOOR PLAN ROOF PLAN

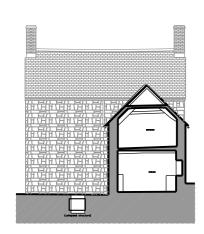


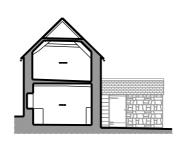






SECTION AA SECTION BB SECTION CC SECTION DD





SECTION EE SECTION FF

viclaren.Excel

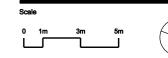
The Plaza, 535 Kings Road, London, SW10 0SZ T: 0203 598 0673 E: studio@mclarenexcell.com

General Notes: Unless Indicated in a

Unable blocked in Belank, that develop is not recombination day, "Any discreptions found belance that distingt and other documents should be returned immediately all consistents. The Contractor to active on all details and ensure shallify and serviciple of consistents. The Contractor of the contract

No dimensions to be scaled from this drawing - use figured dimensions only, dimensions to be checked on sits, any discepencies found between this drawin and other documents should be referred immediately to the consultants. All dimensions in mm.

* This drawing is Copyright © McLaren Excell Ltd



PLANNING

Issue Revision	Comments	Date
PL2		07 07 15
PL1		05 09 14

Chancel Cottage, OX25 4SF

Scele Drewn By D

1:200 @ A3 EO 12 05 14

Drawing Title

Existing GA's

Drawing

059_1_101 PL2